# HIV in Milwaukee

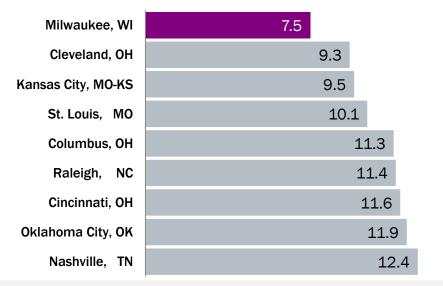
### 2020 Summary Report

HIV surveillance data provide important information for planning HIV prevention and care services. The data show trends and priority populations in order to focus resources. During 2020, 97 people were newly diagnosed with HIV in Milwaukee. Out of the 97 people, 27% were diagnosed at a community-based agency or health department. A total of 2,835 people live with HIV in Milwaukee. For more information, visit the full Supplemental Report.

#### Milwaukee Comparisons

## Milwaukee has the lowest HIV diagnosis rate compared to similar cities.

Estimated number of HIV diagnoses per 100,000 people by city, 2019



Although trends do not show a significant increase over time, these populations should be emerging priorities:

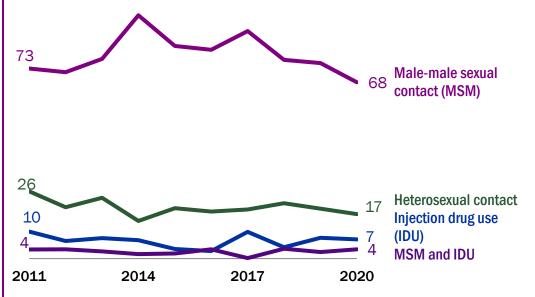
People who inject drugs

Young transgender women of color

#### **HIV Diagnosis Trends**

Over the past 10 years, male-male sexual contact is the most common way HIV is transmitted.

New HIV diagnoses by estimated transmission category\*, Milwaukee, 2011-2020

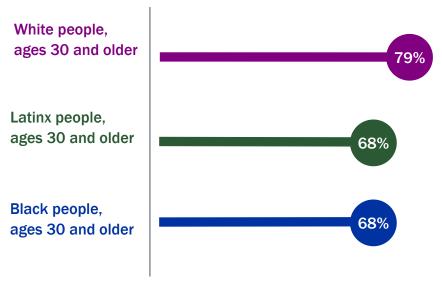


\*Data have been statistically adjusted to account for those with unknown tranmission category.

#### **Care and Prevention**

### A lower percentage of people of color ages 30 and older are virally suppressed. \*

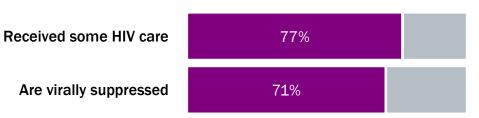
HIV Care Continuum - Care Outcomes, Milwaukee, 2020



<sup>\*</sup>People whose last viral load test was prior to 2020 or who did not have a viral load test done in 2020 were considered to have unsuppressed viral loads.

### Most people living with HIV received some HIV care and over half were virally suppressed.

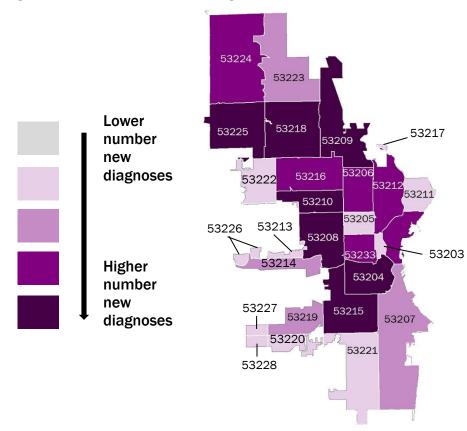
HIV Care Continuum - Retention and Care Outcomes, Milwaukee, 2020



#### **HIV New Diagnoses, 2020**

### Seven Milwaukee zip codes account for 56% of new diagnoses during 2018–2020.

Geographic distribution of new HIV diagnoses, Milwaukee, 2018-2020





32 years
Median age

73%
Male

82%
People of color

