







RESPIRATORY VIRUS SURVEILLANCE REPORT

Week 8, Ending February 27, 2021

Wisconsin Department of Health Services | Division of Public Health

Bureau of Communicable Diseases | Communicable Diseases Epidemiology Section

www.dhs.wisconsin.gov/dph/bcd.htm | dhsdphbcd@dhs.wi.gov





INFLUENZA LIKE ILLNESS (ILI) ACTIVITY

STATE OF WISCONSIN



REGION V OF US (WI, MN, IL, MI, OH, IN)



UNITED STATES



ILI: HIGH LEVELS ILI: MODERATE LEVELS ILI: BELOW BASELINE

ILI: INSUFFICIENT DATA

AT-A-GLANCE:

Predominant Viruses of the Week:

Rhino/enterovirus and SARS-CoV-2 (virus causing COVID-19)

Current Alerts:

Additional data on SARS-CoV-2 (the virus causing COVID-19) trends in Wisconsin can be found at:

https://www.dhs.wisconsin.gov/covid-19/data.htm

INFLUENZA-ASSOCIATED PEDIATRIC DEATHS REPORTED:

	Week 8, 2021	October 1, 202 to present				
Wisconsin	0	0				
Nationwide	0	1				



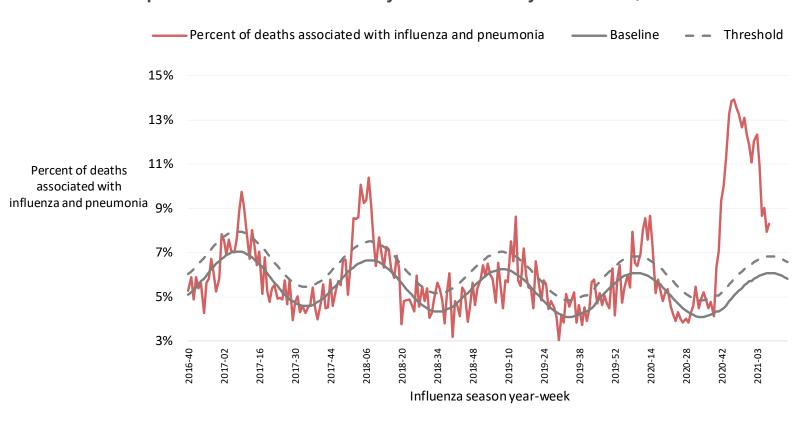
For National US influenza surveillance statistics visit: www.cdc.gov/flu/weekly/



INFLUENZA AND PNEUMONIA-ASSOCIATED MORTALITY

Influenza and Pneumonia Deaths, Wisconsin

Influenza- and pneumonia-associated deaths by influenza season year and week, Wisconsin



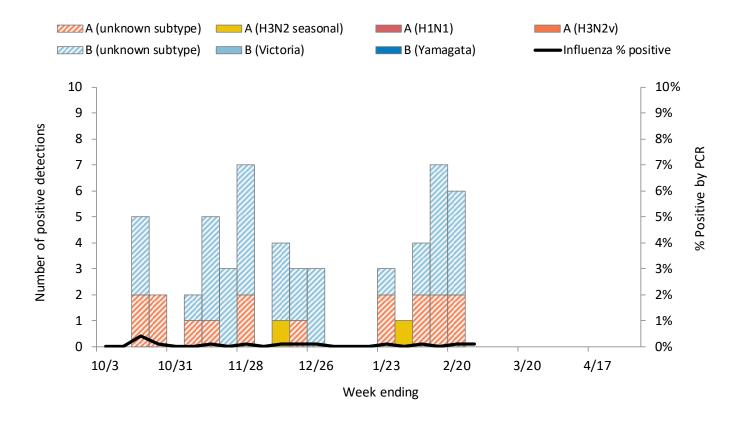
Influenza- and pneumonia-associated deaths by most recent influenza season week, Wisconsin, 2020-2021 season

Influenza season week	Influenza- associated deaths (I)	Pneumonia- associated deaths (P)	Percent I+P of all deaths	Baseline I+P of all deaths	Threshold I+P of all deaths
6	0	104	9.0%	6.0%	6.8%
7	0	86	8.0%	6.1%	6.8%
8 Preliminary Data	0	73	8.3%	6.1%	6.8%
Seasonal total	0	3334	10.9%	NA	NA

Data source: **DPH**, Office of Health Informatics

WISCONSIN LABORATORY SURVEILLANCE FOR RESPIRATORY VIRUSES BY PCR

Wisconsin positive influenza results and subtypes by PCR

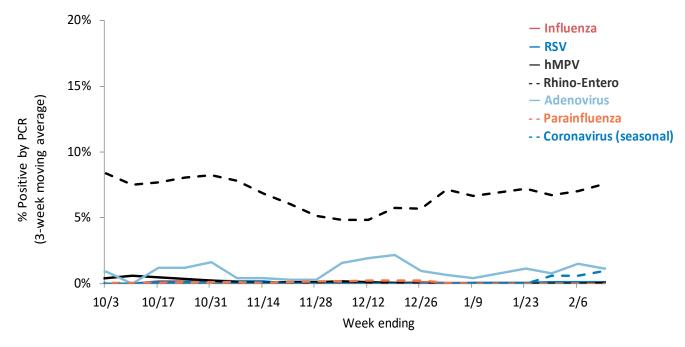


Cumulative number of positive influenza PCR tests by subtype October 1, 2020 to present

	A (2009 H1N1)	Influenza A: A (H3N2)	35% A (Unknown)	B (Victoria)	Influenza B: B (Yamagata)	65% B (Unknown)	Total
Total positive (n)	0	2	19	0	0	39	60
% of total positive	0%	3%	32%	0%	0%	65%	100%

WISCONSIN LABORATORY SURVEILLANCE FOR RESPIRATORY VIRUSES BY PCR

Trends in respiratory virus activity by PCR



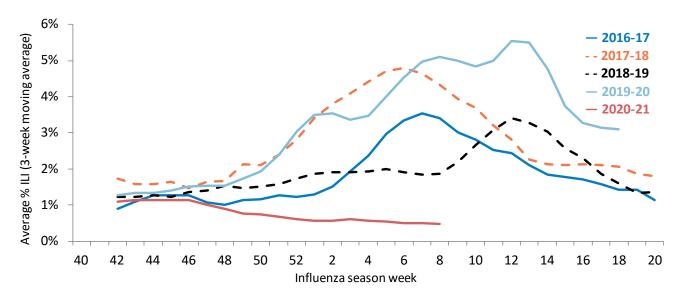
Week 8: Ending on February 27, 2021

Respiratory virus		Posi	tive	Posit	ive	Influenza A				Influenza B					
	Tested	(n	(n)			H3N2		2009	Unknown		Victoria		oria Yamagata		Unknown
Influenza	6243	5	;	0.19	%	0	0 2		0 0		0		3		
Respiratory virus	s Te	sted		itive n)	Posi	itive 6)	Parain	ıfluenza 1	uenza 1 Parainfluenza		za 2 Parainfluenza 3		Pa	Parainfluenza 4	
Parainfluenza	7	95	(0	0'	%		0 0				0		0	
Respiratory vir	us	Test	ed	Positiv	e (n)	Posit	ositive (%) CoV 229E CoV C		OC 43	43 CoV NL63			CoV HKU1		
Coronavirus (seasonal)		112	2	1		0.9%		0	0		0		1		0
Respiratory virus			Tested					Posi	itive (n)			Pos	itive	(%)	

Respiratory virus	Tested	Positive (n)	Positive (%)
RSV	1949	2	0.1%
Human metapneumovirus	800	0	0%
Rhino-enterovirus	830	52	6.3%
Adenovirus	112	3	2.7%

WISCONSIN STATE SUMMARY

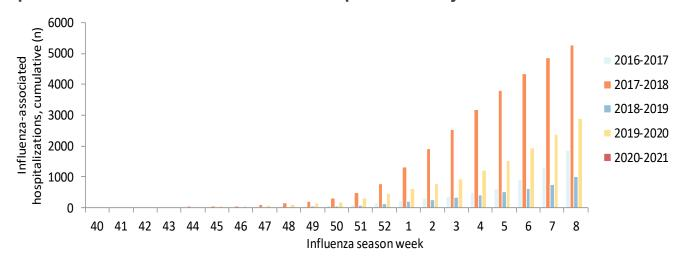
ILI activity trend analysis by influenza season, Wisconsin



Influenza-associated hospitalizations, Wisconsin Electronic Disease Surveillance System October 1, 2020 to present

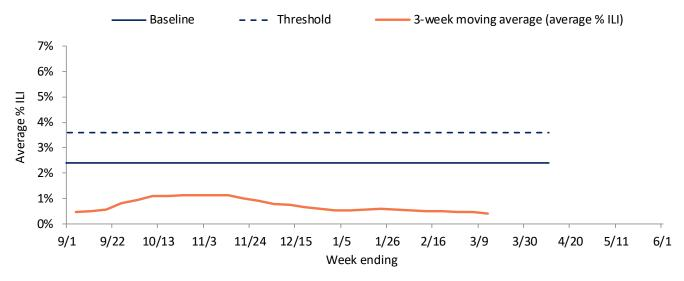
Ago group	Total		Ir	ıfluenza subty	subtype		Admitted	Required		Postpartum
Age group (years)	reported (n)	A (2009 H1N1)	A (H3N2)	A (Unknown)	В	Not reported	to ICU	mechanical ventilation	Pregnant	(≤6 weeks)
<1	0	0	0	0	0	0	0	0		
1-4	0	0	0	0	0	0	0	0		
5-17	0	0	0	0	0	0	0	0		
18-49	2	0	0	0	2	0	0	0	0	0
50-64	4	0	0	2	2	0	0	0		
65+	10	0	0	1	9	0	1	0		
Total	16	0	0	3	13	0	1	0	0	0

Reported cumulative influenza-associated hospitalizations by influenza season, Wisconsin

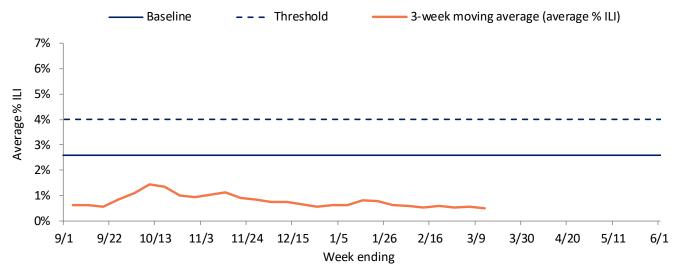


ILI ACTIVITY TREND ANALYSIS

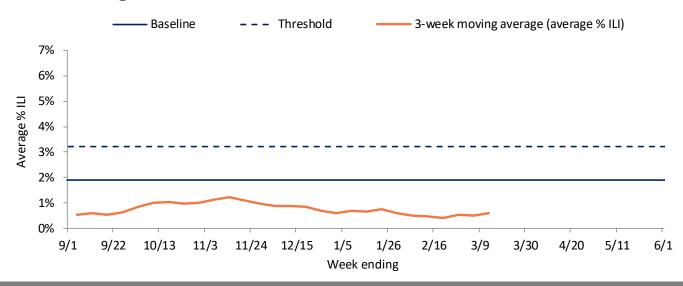
Wisconsin



Northeastern Region

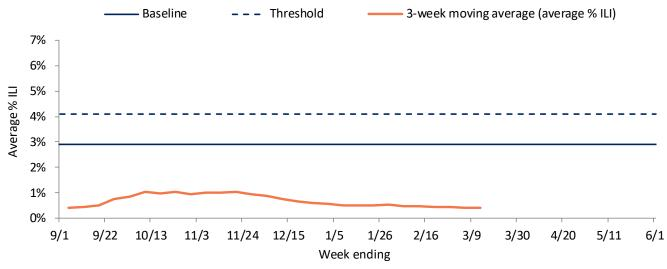


Northern Region

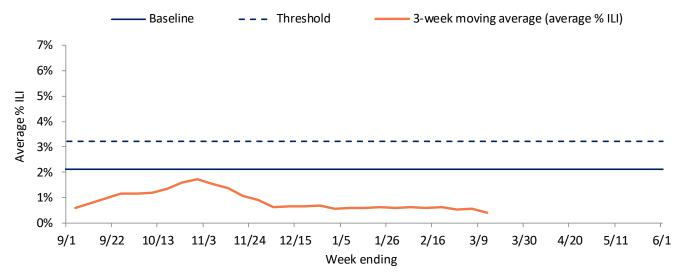


ILI ACTIVITY TREND ANALYSIS

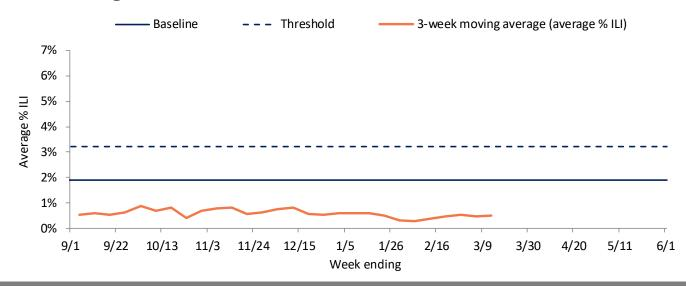
Southeastern Region



Southern Region

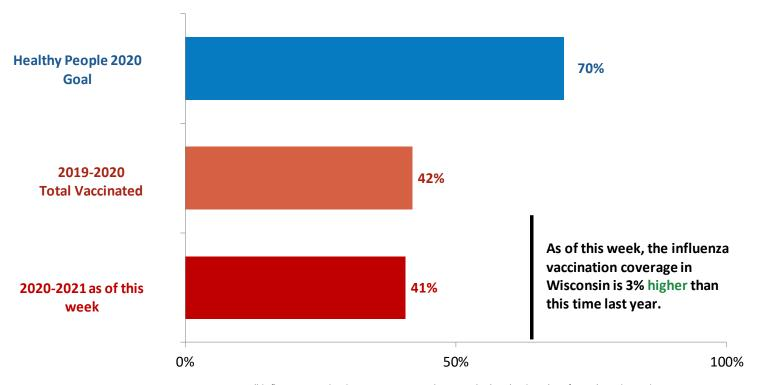


Western Region





Cumulative percentage of Wisconsin residents who received 1 or more doses of influenza vaccine, 2020-2021 influenza season



Data source: All influenza vaccination rates presented were calculated using data from the Wisconsin Immunization Registry (numerator) and Wisconsin population estimates (denominator).

Influenza vaccine composition 2020-2021:

Trivalent (three-component) egg-based vaccines are recommended to contain:

- A/Guangdong-Maonan/SWL1536/2019 (H1N1)pdm09-like virus (updated)
- A/Hong Kong/2671/2019 (H3N2)-like virus (updated)
- B/Washington/02/2019 (B/Victoria lineage)-like virus (updated)

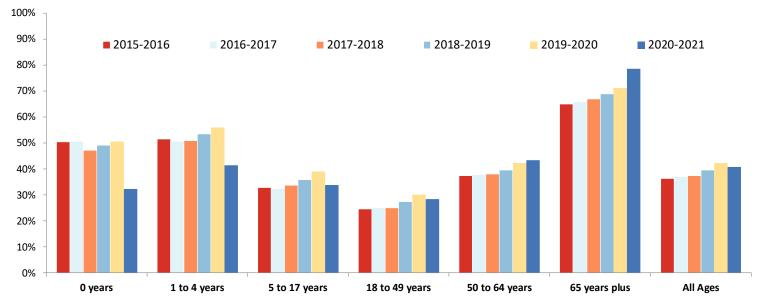
Quadrivalent (four-component) egg-based vaccines, which protect against a second lineage of B viruses, are recommended to contain: the three recommended viruses above, plus B/Phuket/3073/2013 -like (Yamagata lineage) virus.

Cell- or recombinant-based vaccines are recommended to contain:

- A/Hawaii/70/2019 (H1N1)pdm09-like virus (updated)
- A/Hong Kong/45/2019 (H3N2)-like virus (updated)
- B/Washington/02/2019 (B/Victoria lineage)-like virus (updated)
- B/Phuket/3073/2013-like (Yamagata lineage) virus

SEASONAL INFLUENZA VACCINATION

Percentage of Wisconsin residents who received one or more doses of influenza vaccine, by age group and influenza season



Each season includes doses administered during the same time period (August 1 through May 3).

Percentage of Wisconsin residents who received one or more doses of influenza vaccine, by race and ethnicity and region, 2020-2021 influenza season

