

# WISCONSIN DEPARTMENT OF HEALTH SERVICES

# **PPS –Mental Health Services Upload**

# Version - 2.6

# **Version History:**

Version	Date	Revised By	Reason for change	PCR #
2.6	10/16/2020	Renuka B	Added MCI validation error message	CAR-102147
2.5	04/23/2020	Renuka B	Changed error to warning message	CAR-93408
2.4	06/27/2018	Renuka B	Removed unused tags	CAR-64398
2.3	02/15/2017	Viswanath Sigamala	Added ICD9/ICD10 new validation	CAR-38777
2.2	11/03/2016	Viswanath Sigamala	Modified Error message	CAR-32452
2.1	2/22/2016	Kathy Nauta	Clarified edits for race1-5 and unknown race elements.	None.
2.0	06/15/2015	Renuka B	Error message change in page 28 and 29.	CAR-10871
1.9	05/08/2014	Viswanath Sigamala	Number of Arrest field changes	66883
1.8	05/01/2014	Viswanath Sigamala	Referral source changes	66776
1.7	3/7/2014	Kathy Nauta	Review after Phase 2 Changes	65361,65362, 65363
1.6	12/04/2013	Viswanath Sigamala	Added new elements	63915,63907,63908,6 3903
1.5	09/12/2013	Viswanath Sigmala	Added new Elements, Modified the Error messages to Detail section.	62287
1.4	08/12/2013	Viswanath Sigamala	Added MCI Mode Information.	61976
1.3	05/01/2013	Viswanath Sigmala	Modified logic of loading consumer status report information on page 21. Now system will overwrite the older data, if the report date is same instead of creating a new record.	61402
1.2	05/01/2013	Viswanath Sigmala	Added validation for invalid SSN and invalid character in Middle Initials on page 7. Added validation for checking duplicate diagnosis code in Principal diagnosis code fields and other diagnostic impression codes on page 20. Removed unnecessary validation of future SPC review date from page 30.	60966
1.1	28-Feb- 2013	Ketan Deorukhakar	Added the cover sheet to add version history.	

Subsystem:	Program Participation System
Process Name:	Upload process for the Mental Health Program.
Process Number:	60.150.DUV09
Page:	Page 1 of 37

			Added an example for how to delete Service record from PPS in County Adjustment Process section. Added example of how to record monthly service units.	
1.0	07-Dec-	Ketan	Initial Version	
	2012	Deorukhakar		

Document Type: Detail	ailed User Views (DUV)	Process Number:	PP60.150.DUV09
	a (= 0 · )		

Subsystem:	Program Participation System
Process Name:	Upload process for the Mental Health Program.
Process Number:	60.150.DUV09
Page:	Page 2 of 37

#### **Process Overview:**

This is a batch process for uploading the data related to the 'Mental Health' program into the Program Participation System (PPS).

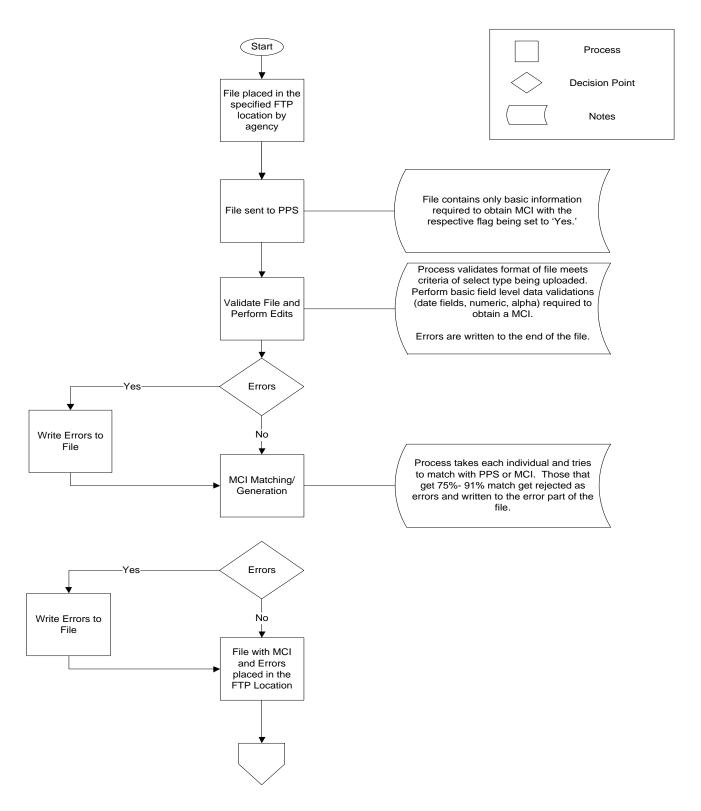
As part of this process the user will place the file (currently 'xml' format only) to be uploaded on the 'FTP server' input location. Once the file is placed on the 'ftp server' the batch process will pick the file up and move it to batch server location for processing.

Following are the steps involved in processing the file:

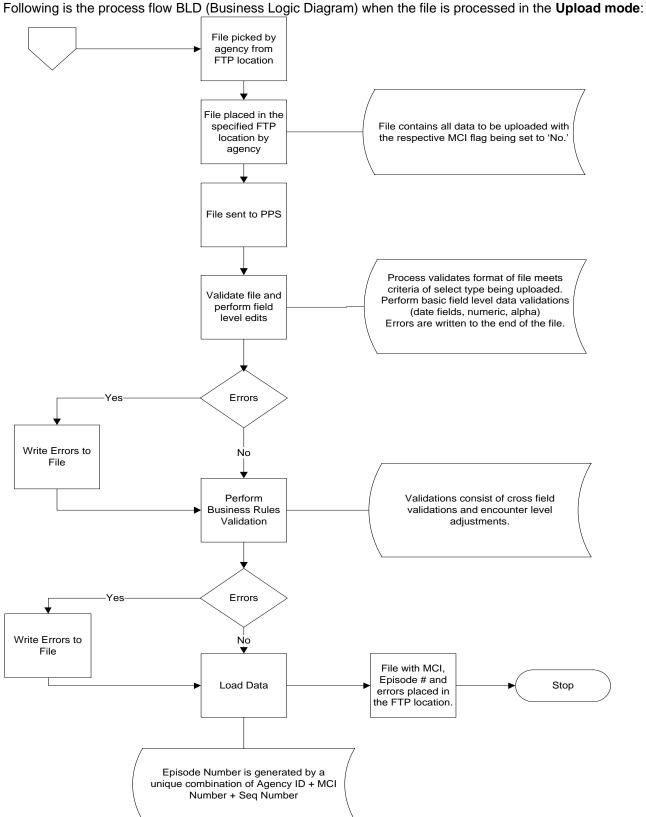
- 1) Check the completeness of the file.
  - Here the file is validated against an .xsd (XML Schema Definition) file to make sure the 'XML' file provided is 'Well Formed'.
- 2) Check the 'MCI flag' to determine whether the file should be run in MCI clearance mode or Upload mode.
  - If the flag is 'YES' the file will be run in MCI clearance mode and if 'NO' then it will be run in Upload mode.
- 3) Verify required fields are provided.
- 4) Perform the field level edits (or validations).
  - This is to make sure the data provided is of proper type and size. For example, the SSN should be a number and should be nine digits long.
- 5) Apply the rules related to the Episode and Service.
  - These rules are to identify whether the provided service information falls between the existing Episode or a new Episode has to be created.
  - If a new Episode has to be created then the following format will be followed when generating the Episode ID,
    - <MCI ID>\_<Agency/County ID>\_<Program CD/Type>\_<Sequence Number>.
- 6) Once all the data has been validated, the PPS database will be updated.
- 7) An output file, consisting of the complete input file including any error/s or warning/s will be generated and placed on the 'FTP server' output location.

Subsystem:	Program Participation System
Process Name:	Upload process for the Mental Health Program.
Process Number:	60.150.DUV09
Page:	Page 3 of 37

Following is the process flow BLD (Business Logic Diagram) when the file is processed in the **MCI clearance mode**:



Subsystem:	Program Participation System
Process Name:	Upload process for the Mental Health Program.
Process Number:	60.150.DUV09
Page:	Page 4 of 37



Subsystem:	Program Participation System
Process Name:	Upload process for the Mental Health Program.
Process Number:	60.150.DUV09
Page:	Page 5 of 37

## The following example are the elements in the header record of the provided XML file:

```
<submitter_organization_id>29000010</submitter_organization_id>
<submission_date>2003-02-15</submission_date>
<mci_flag>Y</mci_flag>
<number_of_records_transmitted>1</number_of_records_transmitted>
<number_of_records_uploaded>1</number_of_records_uploaded>
<number_of_records_in_error>0</number_of_records_in_error>
```

The value in the <submitter\_organization\_id> element will provide us with the 'agency ID' that needs to be used when uploading the data, and the value in the <mci\_flag> element will determine whether the file will be run in 'MCI clearance' or 'Upload' mode.

Following are the validations for the data provide in the header record:

Conditions	Error Description
If 'Header Section' is not present in the XML file.	Valid 'Header Information' is required to process the provided XML file. Please provide valid 'Header Information'.
If <submitter_organization_id> element value is empty.</submitter_organization_id>	Please provide the 'Agency ID ( <submitter_organization_id>)'.</submitter_organization_id>
If <submitter_organization_id> element has a value but is not a number.</submitter_organization_id>	'Agency ID' should be numeric. Please provide a valid 'Agency ID ( <submitter_organization_id>)'.</submitter_organization_id>
If <submitter_organization_id> element value is not the ID of the agency available in the PPS and this agency does not have proper privileges to work on the provided program type.</submitter_organization_id>	Provided 'Agency ID' does not exist in 'PPS'. Please provide a valid 'Agency ID ( <submitter_organization_id>)'.</submitter_organization_id>
If <submitter_organization_id> element value is not matching the file name Agency id.</submitter_organization_id>	Provided 'Agency ID' does not match with XML File Name < <b>FILE NAME</b> >. Please provide a valid 'Agency ID ( <submitter_organization_id>)'.</submitter_organization_id>
If <mci_flag> element value is empty.</mci_flag>	Please provide the 'Mode of operation ( <mci_flag>) flag'.</mci_flag>
If <mci_flag> element has a value and is not equal to either 'Y' or 'N.'</mci_flag>	Please provide a valid value for 'Mode of operation ( <mci_flag>) flag'.</mci_flag>

#### **MCI Clearance Mode:**

\_\_\_\_\_

When the value of the '<mci\_flag>' element in the header record is 'Y' the file will be run in 'MCI Clearance' mode.

Following are the XML elements that can be provided when the file runs in MCI clearance mode:

```
<gender>
<recipient_birth_date>
<recipient_first_name>
<recipient_id>
<recipient_last_name>
<recipient_middle_name>
<recipient_suffix_name>
<social_security_number>
```

Following are the rules for MCI Clearance:

The system shall interface with MCI to run an automated clearance for each record uploaded.

Subsystem:	Program Participation System
Process Name:	Upload process for the Mental Health Program.
Process Number:	60.150.DUV09
Page:	Page 6 of 37

- If there is a MCI number present (a value for <recipient\_id> element) on the record then the system shall validate the MCI ID provided to make sure it is valid and is the same as the ID in the MCI application for the provided individual information. If there is no MCI present then the system will perform the MCI clearance and update the '<recipient id>' with the generated MCI ID.
- For records which have a less than 75% match, a new MCI number shall be generated and will be added/updated in the file.
- For records with SSN provided that can't be cleared automatically (which have greater than 75% and less than 96% match) the system shall reject the record with an explanation for the rejection. When the SSN is not provided in the file then this percentage will be different. Lower end of the range is still 75% but the upper range will be fetched from reference table which is currently set to 92%.
- For records with SSN provided that have 96% to 100% match, MCI number will be fetched from MCI and added/updated in the file. Here also when SSN is not provided in the file the upper end of range remains as 100% but the lower end of range is fetched from the reference table which is currently set to 92%.
- Modify the MCI clearance mode so that the MCI number will not be returned in case of an error with respect to the validation of recipient first name, recipient last name, recipient birthdate or recipient SSN.(PCR 62287)

After processing the person through MCI clearance PPS will do one of the following:

- 1. Create an individual with the generated MCI ID and updates the MCI ID in the MCI application.
- 2. Create an individual with the provided MCI ID (if found) and updates the MCI application.
- 3. Provide an error in the result file if the percentage match is between 75 and 92 (with out SSN provided) and 75 and 95 (with SSN provided). These may need to be resolved by using the online system.

Following are the field level edits/validations of the fields/elements for the MCI clearance:

Conditions	Error Description
If <recipient_first_name> element value is empty.</recipient_first_name>	Please provide the 'First Name ( <recipient_first_name>)'.</recipient_first_name>
If <recipient_first_name> element has a value and is more than 20 characters long.</recipient_first_name>	'First Name' can be only '20 characters' long. Please provide a value that is not more than '20 characters' for the 'First Name ( <recipient_first_name>)'.</recipient_first_name>
If <recipient_last_name> element value is empty.</recipient_last_name>	Please provide the 'Last Name ( <recipient_last_name>)'.</recipient_last_name>
If <recipient_last_name> element has a value and is more than 20 characters long.</recipient_last_name>	'Last Name' can be only '20 characters' long. Please provide a value that is not more than '20 characters' for the 'Last Name ( <recipient_last_name>)'.</recipient_last_name>
If <recipient_middle_name> element has a value and is more than 20 characters long.</recipient_middle_name>	'Middle Name' can be only '20 characters' long. Please provide a value that is not more than '20 characters' for the 'Middle Name ( <recipient_middle_name>)'.</recipient_middle_name>
If <recipient_middle_name> element has Special characters.</recipient_middle_name>	Please submit a valid Middle Name or remove the Middle Name as it is not required.
If <recipient_suffix_name> element has a value and is more than 3 characters long.</recipient_suffix_name>	'Suffix Name' can be only '3 characters' long. Please provide a value that is not more than 3 characters' for the 'Suffix Name ( <recipient_suffix_name>)'.</recipient_suffix_name>

Subsystem:	Program Participation System
Process Name:	Upload process for the Mental Health Program.
Process Number:	60.150.DUV09
Page:	Page 7 of 37

If <recipient_birth_date> element value is empty.</recipient_birth_date>	Please provide the 'Birth Date ( <recipient_birth_date>)'.</recipient_birth_date>
If date provide in <recipient_birth_date> element is not a valid date or if the date is not between 01/01/1900 and 12/31/2099.</recipient_birth_date>	'Birth Date' should be in 'yyyy-mm-dd' format and should be between '1900-01-01' and '2099-12-31'. Please provide a valid 'Birth Date ( <recipient_birth_date>)'.</recipient_birth_date>
If date provided in <recipient_birth_date> is a valid date but is a future date.</recipient_birth_date>	'Birth Date' cannot be a future date. Please provide a valid 'Birth Date ( <recipient_birth_date>)'.</recipient_birth_date>
If <gender> element value is empty.</gender>	Please provide the 'Gender Code ( <gender>)'.</gender>
If <gender> element value is not either 'F' or 'M.'</gender>	'Gender Code' can only have a value of 'F or M'. Please provide a valid value for 'Gender Code ( <gender>)'.</gender>
If data provided in <social_security_number> element is not numeric.</social_security_number>	'SSN' should be numeric. Please provide a valid 'SSN ( <social_security_number>)'.</social_security_number>
If data provided in <social_security_number> element is invalid SSN. SSN first Group cannot have '000' or '666' or '999', Second Group cannot have '00', Third Group cannot have '000'.</social_security_number>	Please submit a valid Social Security number or remove the Social Security number as it is not required data.
If data provided in <social_security_number> element is not equal to 9 digits.</social_security_number>	'SSN' should be '9 digits' long. Please provide a 9 digit value for 'SSN ( <social_security_number>)'.</social_security_number>
After the clearance run with the provided individual information, if maximum percentage value from all the matching records falls between 75% and 96%.  If <recipient_id> element has a value and is not a number.</recipient_id>	Could not find a valid match in the MCI application with provided Individual Information. Please provide valid Individual Information.  'MCI ID' should be numeric. Please provide a valid 'MCI ID ( <recipient_id>)'.</recipient_id>
If <recipient_id> element has a value and is a number but size is more than 10 digits.</recipient_id>	'MCI ID' can be only 10 digits long. Please provide a numeric value that is not more than 10 digits for the 'MCI ID ( <recipient_id>)'.</recipient_id>
When 'MCI ID ( <recipient_id>)' is provided in the input XML file and it does not match with the MCI ID in the MCI application for the given Individual information.</recipient_id>	'MCI ID <recipient_id>' provided does not match with the MCI ID in the MCI application. Please provide a valid 'MCI ID (<recipient_id>)'.</recipient_id></recipient_id>
When the 'MCI ID' in the ' <episode_id>' is different from the ID provided in '<recipient_id>'.</recipient_id></episode_id>	'MCI ID' value in the provided 'Episode ID <episode_id>' does not match with the value provided in 'MCI ID (<recipient_id>)' element.</recipient_id></episode_id>
When the 'Agency ID' in the ' <episode_id>' is different from the ID provided in '<submitter_organization_id>'.</submitter_organization_id></episode_id>	'Agency ID' value in the provided 'Episode ID <episode_id>' does not match with the value provided in 'Agency ID (<submitter_organization_id>)' element.</submitter_organization_id></episode_id>
When the MCI application returns any MCI error code. (Ex: the provided MCI ID is not correct ID for the given demographic details)	There was an error while running 'MCI ID Validation in MCI application'. Please validate the provided 'Individual Information' and resend this record again for the run.

# **Upload Mode:**

-----

When the value of the '<mci\_flag>' element in the header record is 'N' the file will be run in 'Upload' mode.

When running in upload mode, the following fields are required:

Subsystem:	Program Participation System
Process Name:	Upload process for the Mental Health Program.
Process Number:	60.150.DUV09
Page:	Page 8 of 37

<recipient\_id> (Which is a MCI number)
<recipient\_birth\_date> (Birth date of the individual)

Following are the edit/validation related to the '<recipient\_id>' element value:

Conditions	Error Description
If <recipient_id> element value is empty.</recipient_id>	Please provide the 'Master Customer Index (MCI) ID ( <recipient_id>)'.</recipient_id>
If <recipient_id> element has a value and is not a number.</recipient_id>	'MCI ID' should be numeric. Please provide a valid 'MCI ID ( <recipient_id>)'.</recipient_id>
If <recipient_id> element has a value and is a number but size is more than 10 digits.</recipient_id>	'MCI ID' can be only 10 digits long. Please provide a numeric value that is not more than 10 digits for the 'MCI ID ( <recipient_id>)'.</recipient_id>
If there is no record in the INDV table with the value provided in the <recipient_id> element and <recipient_birth_date> element.</recipient_birth_date></recipient_id>	There is no individual in PPS with provided 'MCI ID' and 'Birth Date'. Please provide valid value for the 'MCI ID ( <recipient_id>)' and 'Birth Date (<recipient_birth_date>)'</recipient_birth_date></recipient_id>
If <recipient_birth_date> element value is empty.</recipient_birth_date>	Please provide the 'Birth Date ( <recipient_birth_date>)'.</recipient_birth_date>
If value provided in the element  is not in an 'YYYY-MM-DD' format OR not a valid date OR is not between '1900-01-01' and '2099-12-31.'	'Birth Date' should be in 'yyyy-mm-dd' format and should be between '1900-01-01' and '2099-12-31'. Please provide a valid 'Birth Date ( <recipient_birth_date>)'.</recipient_birth_date>
If the value provided in the element <pre></pre> <pre><!--</td--><td>'Birth Date' cannot be a future date. Please provide a valid 'Birth Date (<recipient_birth_date>)'.</recipient_birth_date></td></pre>	'Birth Date' cannot be a future date. Please provide a valid 'Birth Date ( <recipient_birth_date>)'.</recipient_birth_date>
When the 'Episode Type Code' in the ' <episode_id>' is different from the type of the file that is processed. (eg: if 'Episode Type Code' is specified as '0002' for MH file.)</episode_id>	'Episode Type Code' value in the provided 'Episode ID <episode_id>' does not match with the 'Episode Type Code' of the file being processed.</episode_id>
When the 'Episode Sequence Number' in the ' <episode_id>' is not a number.</episode_id>	'Episode Sequence Number' value in the provided 'Episode ID <episode_id>' should be numeric. Please provide a valid 'Episode Sequence Number'.</episode_id>

Once system gets the MCI number and Date of Birth from the file, it will verify whether there is any record in the 'INDV' table with the provided MCI ID and Date of Birth. If the record exists then the system will continue with the rest of the processing, but if there is no record then an error message will be generated. Following is the explanation of the 'rest of the processing' once an entry in 'INDV' table is

There are three pages in the online application related to 'Mental Health' program and data in the 'Details Record (<detail\_record>)' in the given XML should provide the information related to all the pages in this program.

Following are the three pages in the online application related to 'Mental Health' program,

Consumer Profile

verified/inserted.

- Consumer Status Report
- Mental Health Services

Each of the sections below have required and optional fields. During the batch process you have the ability to add, change or delete information.

Subsystem:	Program Participation System
Process Name:	Upload process for the Mental Health Program.
Process Number:	60.150.DUV09
Page:	Page 9 of 37

For adding a new participant each of the required elements in each section for Consumer Profile, Consumer Status Report, and Mental Health Services need to contain valid values. It is important to understand that for adding a new participant you must create a service.

For changing participant information each of the required elements in each section for Consumer Profile, Consumer Status Report, and Mental Health Services must be entered and contain valid values. These elements need to be entered even if they are not changing. If you do not enter them the application assumes you are blanking out or erasing the information.

For deleting participant information each of the required elements in each section for Consumer Profile, Consumer Status Report, and Mental Health Services is also required unless you want to delete. Required fields can not be deleted unless you want to delete a whole section, then blanks or zeros must be loaded for all of the required fields except for the identifying elements.

To delete an episode you need to have the following information match what is on file:

```
<recipient_id> (Which is a MCI number)
<recipient_birth_date> (Birth date of the individual)
<episode_id> (The unique identifier for a episode, this is auto-generated at the time of creation through on-line or batch)
```

All services needed to be deleted prior to deleting an episode.

To delete a service record you need to have the following information match what is on file:

```
<recipient_id> (Which is a MCI number)
<recipient_birth_date> (Birth date of the individual)
<record_id> (The unique identifier for a service, this is created by the county, must be unique and is only on services loaded through batch)
All other service required elements must be blank or zero.
```

#### **Consumer Profile page:**

This page will have the high-level case information relating to a participant/individual in order to help the State meet its reporting needs.

As part of this page a new episode is created if there is no episode for the applicant we are working on (or) provided service does not fall into any of the existing episodes.

Below are the subsections on Consumer Profile page:

- Worker and County Information
- Referral Information
- Primary Residence
- Race and Ethnicity Information
- Characteristics Information
- MH Diagnosis Information

Once the XML file is successfully processed in upload mode then all the above sections will be populated with the corresponding fields.

Following are some of rules related to 'Consumer Profile' page:

• If only episode information is provided in the record without any services, then 'SYSTEM DATE' will be

Subsystem:	Program Participation System
Process Name:	Upload process for the Mental Health Program.
Process Number:	60.150.DUV09
Page:	Page 10 of 37

used as the 'Episode Start Date' when creating the episode.

- There cannot be any duplicate 'Diagnoses' codes specified within the same episode.
- The 'Diagnoses' 1 through 4 should be selected in order. This means Diagnosis Code 1 must be entered before Diagnosis Code 2, 2 before 3, and 3 before 4.
- Diagnosis Code 5 can only be specified if there is at least one other Diagnosis Code present.
- Diagnosis code 5 must always be part of the Axis III set of codes.
- When ever a new episode is created the 'Target Group' column in the 'CNSM\_PRFL' table will always default to '31'.
- If all the validation/s are completed successfully and 'Episode ID (<episode\_id>)' is not present for a particular record in the XML file then new 'Episode ID' will be updated in the file.
- We have cutoff date as 05/01/2014 for 'Referral Source' element.
- If 'Episode Start Date' is before cutoff date, then 'Referral Source' should not be entered. If entered we need to generate the error 'Referral Source cannot be entered for a client enrolled before May 1, 2014.'
- If 'Episode Start Date' is on or after cutoff date, the 'Referral Source' field is mandatory. If referral source data is not entered we need to generate the error 'Referral Source is a required field and must be entered.'

Following are the XML elements that are related to 'Consumer Profile' page:

```
<brc_target_population>
<agency responsibility id>
<characteristic1>
<characteristic2>
<characteristic3>
<city>
<commitment_status_review_due_date>
<commitment status>
<county code>
<county_of_residence>
<diagnosis code principal>
<diagnostic impression 1>
<diagnostic_impression_2>
<diagnostic impression 3>
<diagnostic impression 4>
<diagnostic_impression_5>
<diagnostic impression 6>
<diagnostic_impression_7>
<episode_end_date>
<episode id>
<family id>
<first_contact_date>
<hispanic latino>
<local client id>
<non_hispanic_latino>
presenting_problem_1>
presenting_problem_2>
cpresenting_problem_3>
<race code1>
<race_code2>
<race code3>
<race code4>
<race code5>
<state abbreviation>
```

Subsystem:	Program Participation System
Process Name:	Upload process for the Mental Health Program.
Process Number:	60.150.DUV09
Page:	Page 11 of 37

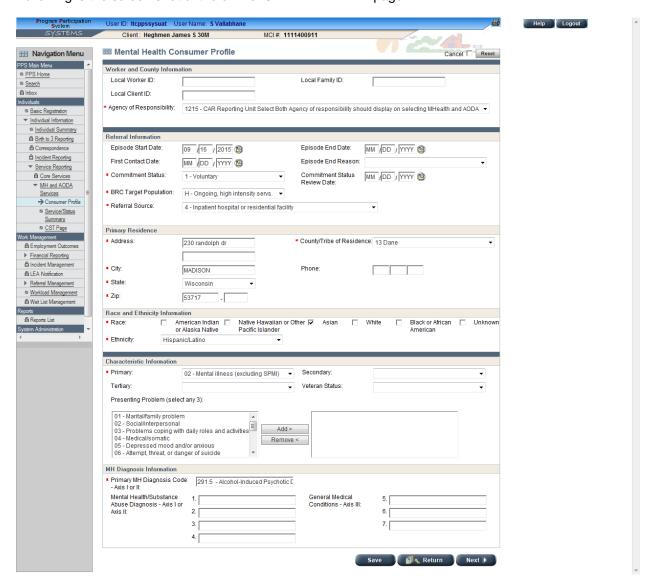
```
<street_address1>
<street_address2>
<telephone_number>
<unknown_ethnicity>
<unknown_race>
<veteran_status>
<worker_id>
<zip_code>
<referral_source>
```

Following are the required elements for 'Consumer Profile' page:

- For 'Referal Information' section:
  - o <commitment\_status>
  - o <bre>drc\_target\_population>
- For 'Primary Residence' section:
  - o <street address1>
  - o <county\_of\_residence>
  - o <city>
  - o <state abbreviation>
  - o <zip\_code>
- For 'Race' either <race code1> or <unknown race>' elements are required.
- If <unknown\_race> is "Y" then '<race\_code1>, <race\_code2>, <race\_code3>, <race\_code4>, <race\_code5> must be blank.
- If <unknown\_race> is "N" then '<race\_code1> must be entered. <race\_code1> must be entered before <race\_code2> and <race\_code2> must be entered before, <race\_code3>, etc.
- If <race\_code1> is a valid value then '<unknown\_race> must be blank or "N."
- For 'Ethnicity' one of the '<hispanic\_latino>, <non\_hispanic\_latino>, <unknown\_ethnicity>' elements is required.
- For 'Characteristic Information' section following elements are required:
  - o <characteristic1>
- For 'MH Diagnosis Information' section, XML element '<diagnosis\_code\_principal>' is a required field.

Subsystem:	Program Participation System
Process Name:	Upload process for the Mental Health Program.
Process Number:	60.150.DUV09
Page:	Page 12 of 37

Following is the screen shot of the online 'Consumer Profile' page:



## Agency of Responsibility - (Car 7762)

- MH added new element Agency of Responsibility.
- Agency of Responsibility is Mandatory if Episode Start Date is greater than or equals to Cutoff date.

Subsystem:	Program Participation System
Process Name:	Upload process for the Mental Health Program.
Process Number:	60.150.DUV09
Page:	Page 13 of 37

Following are the field level edits/validations for 'Consumer Profile' page:

Conditions	Error Description
If <commitment_status> element value is empty.</commitment_status>	Please provide the Individual's Commitment Status
in communicit_stated> element value is empty.	( <commitment_status>)' information.</commitment_status>
If none of the ' <race_code1>, <race_code2>,</race_code2></race_code1>	Please provide the Individual's Race Information. A
<pre></pre>	value for at least one of the ' <race_code1>,</race_code1>
<pre><unknown race="">' elements have a value.</unknown></pre>	<pre><race_code1>, <race_code4>,</race_code4></race_code1></pre>
- cultification laces elefficitis flave a value.	<pre><race_code2>, <race_code3>, <race_code4>, <race_code5>, <unknown_race>' elements.</unknown_race></race_code5></race_code4></race_code3></race_code2></pre>
If none of the ' <hispanic_latino>,</hispanic_latino>	Please provide the 'Ethnicity Information'. A value for
<pre></pre>	at least one of the ' <hispanic_latino>,</hispanic_latino>
elements have a value as 'Y'.	<pre><non_hispanic_latino>, <unknown_ethnicity>'</unknown_ethnicity></non_hispanic_latino></pre>
elements have a value as T.	elements as 'Y'.
If ' <hispanic latino="">' element has a value as 'Y' and</hispanic>	'Ethnicity' can be only one of the 'Hispanic/Latino (or)
one of the ' <non_hispanic_latino>,</non_hispanic_latino>	Non-Hispanic/Latino (or) Unknown' values. Please
<unknown_ethnicity>' elements has a value as 'Y'.</unknown_ethnicity>	make sure only one of the ' <hispanic_latino>,</hispanic_latino>
	<pre><non_hispanic_latino>, <unknown_ethnicity>'</unknown_ethnicity></non_hispanic_latino></pre>
If 'Anon higherin letines' element has a value as	elements has a value.
If ' <non_hispanic_latino>' element has a value as 'Y' and one of the '<hispanic_latino>,</hispanic_latino></non_hispanic_latino>	'Ethnicity' can be only one of the 'Hispanic/Latino (or)
<pre>&lt; and one of the <nispanic_latino>,   <unknown ethnicity="">' elements has a value as 'Y'.</unknown></nispanic_latino></pre>	Non-Hispanic/Latino (or) Unknown' values. Please
\unknown_ethnicity> elements has a value as \unknown	make sure only one of the ' <hispanic_latino>,</hispanic_latino>
	<pre><non_hispanic_latino>, <unknown_ethnicity>'</unknown_ethnicity></non_hispanic_latino></pre>
If ( combination at the initial of the combination	elements has a value.
If ' <unknown_ethnicity>' element has a value as 'Y'</unknown_ethnicity>	'Ethnicity' can be only one of the 'Hispanic/Latino (or)
and one of the ' <hispanic_latino>,</hispanic_latino>	Non-Hispanic/Latino (or) Unknown' values. Please
<non_hispanic_latino>' elements has a value as 'Y'.</non_hispanic_latino>	make sure only one of the ' <hispanic_latino>,</hispanic_latino>
	<pre><non_hispanic_latino>, <unknown_ethnicity>'</unknown_ethnicity></non_hispanic_latino></pre>
If scharacteristic1, clament value is empty	elements has a value.  Please provide the 'Primary Characteristic
If <characteristic1> element value is empty.</characteristic1>	( <characteristic1>)'.</characteristic1>
If <brc_target_population> element value is empty.</brc_target_population>	Please provide the 'BRC Target Population
II bic_target_population> element value is empty.	( brc_target_population>)'.
If <diagnosis_code_principal> element value is</diagnosis_code_principal>	Please provide the 'Primary Mental Health Diagnosis
empty.	Code ( <diagnosis_code_principal>)'.</diagnosis_code_principal>
If date provided in <first_contact_date> element is</first_contact_date>	The value provided in ' <first_contact_date>' should</first_contact_date>
not a valid date or if the date is not between	be a Date in 'yyyy-mm-dd' format and should be
01/01/1900 and 12/31/2099.	between '1900-01-01' and '2099-12-31'. Please
01/01/1900 and 12/31/2099.	provide a valid date for ' <first_contact_date>'.</first_contact_date>
If date provided in <first_contact_date> is a valid</first_contact_date>	'First Contact Date' cannot be a future date. Please
date but is a future date.	provide a valid 'First Contact Date
date but is a future date.	( <first_contact_date>)'.</first_contact_date>
If date provided in <episode_end_date> element is</episode_end_date>	The value provided in ' <episode_end_date>' should</episode_end_date>
not a valid date or if the date is not between	be a Date in 'yyyy-mm-dd' format and should be
01/01/1900 and 12/31/2099.	between '1900-01-01' and '2099-12-31'. Please
01/01/1300 and 12/01/2033.	provide a valid date for ' <episode_end_date>'.</episode_end_date>
If date provided in <episode_end_date> element is</episode_end_date>	Please make sure all the services are properly
a valid date and if there are service/s that are not	ended before ending the current 'Episode'.
ended.	ended before ending the current Episode.
If date provided in	The value provided in
<pre>ccommitment_status_review_due_date&gt; element is</pre>	' <commitment_status_review_due_date>' should be</commitment_status_review_due_date>
not a valid date or if the date is not between	a Date in 'yyyy-mm-dd' format and should be
01/01/1900 and 12/31/2099.	between '1900-01-01' and '2099-12-31'. Please
01/01/1900 and 12/01/2093.	between 1900-01-01 and 2033-12-31. Flease

Subsystem:	Program Participation System
Process Name:	Upload process for the Mental Health Program.
Process Number:	60.150.DUV09
Page:	Page 14 of 37

	and the solid data for
	provide a valid date for
If data provided in	' <commitment_status_review_due_date>'.  'Commitment Status Review Date' cannot be less</commitment_status_review_due_date>
If date provided in <pre><commitment_status_review_due_date> is a valid</commitment_status_review_due_date></pre>	than 'Episode Start Date'. Please provide a valid
date but is less than the 'Episode Start Date.'	'Commitment Status Review Date
date but is less than the Episode Start Date.	( <commitment date="" due="" review="" status="">)'.</commitment>
If <commitment_status> element value is not part of</commitment_status>	Please provide a valid value for 'Commitment Status
the 'Commitment Status' reference table.	( <commitment_status>)'.</commitment_status>
If <referral_source> element value is not part of the</referral_source>	Please provide a valid value for 'Referral Source
'Referral_Source' reference table.	( <referral source="">)'.</referral>
If Episode Start Date is before cutoff date and	Referral Source ( <referral_source>) cannot be</referral_source>
Referral Source entry entered.	entered for a client enrolled before May 1, 2014.
l l l l l l l l l l l l l l l l l l l	Referral Source ( <referral_source>) will not be</referral_source>
	saved.
	Note:This is a warning message.
If Episode Start Date is on or after cutoff date and	Referral Source is a required field and must be
Referral Source entry not entered.	entered.
If <county_of_residence> element value is empty</county_of_residence>	Please provide the 'County/Tribe of Residence
and value provided in the <state_abbreviation></state_abbreviation>	information ( <county_of_residence>)'.</county_of_residence>
element OR value for 'State' field in DB is 'WI	
(Wisconsin)'.	
If <county_of_residence> element value is not part</county_of_residence>	Please provide a valid value for 'County/Tribe of
of the 'County/Tribe of Residence' reference table.	Residence ( <county_of_residence>)'.</county_of_residence>
If <county_code> element value is not part of the</county_code>	Please provide a valid value for 'County/Tribe of
'County of Responsibility' reference table.	Responsibility <county_code>'.</county_code>
If <state_abbreviation> element value is empty.</state_abbreviation>	Please provide the 'State information
If state althoughting algorithms is not next of	( <state_abbreviation>)'.</state_abbreviation>
If <state_abbreviation> element value is not part of</state_abbreviation>	Please provide a valid value for 'State
the 'State' reference table.  If <characteristic1> element value is not part of the</characteristic1>	<pre><state_abbreviation>'. Please provide a valid value for 'Primary</state_abbreviation></pre>
'Primary Characteristics' reference table.	Characteristic <characteristic1>'.</characteristic1>
If <characteristic2> element value is not part of the</characteristic2>	Please provide a valid value for 'Secondary
'Secondary Characteristics' reference table.	Characteristic <characteristic2>'.</characteristic2>
If <characteristic3> element value is not part of the</characteristic3>	Please provide a valid value for 'Tertiary
'Tertiary Characteristics' reference table.	Characteristic <characteristic3>'.</characteristic3>
If 'Primary Characteristic' is not present but one of	'Characteristics' must be specified in order. Please
the ' <characteristic2>, <characteristic3>' elements</characteristic3></characteristic2>	make sure 'Primary Characteristic' has value in the
has a value.	database or specified in the XML file, before
	specifying any value for ' <characteristic2>,</characteristic2>
	<characteristic3>' elements.</characteristic3>
If 'Secondary Characteristic' is not present but	'Characteristics' must be specified in order. Please
' <characteristic3>' elements has a value.</characteristic3>	make sure 'Secondary Characteristic' has value in
	the database or specified in the XML file, before
	specifying any value for ' <characteristic3>' elements.</characteristic3>
If <veteran_status> element value is not part of the</veteran_status>	Please provide a valid value for 'Veteran Status
'Veteran Status' reference table.	( <veteran_status>)'.</veteran_status>
If <diagnosis_code_principal> element value is not</diagnosis_code_principal>	Please provide a valid value for 'Diagnosis
part of the 'Diagnosis Code Principal' reference	( <diagnosis_code_principal>)'.</diagnosis_code_principal>
table.	
If <diagnostic_impression_1> element value is not</diagnostic_impression_1>	Please provide a valid value for 'Diagnosis 1
part of the 'Diagnosis 1' reference table.	( <diagnostic_impression_1>)'.</diagnostic_impression_1>
If <diagnostic_impression_2> element value is not</diagnostic_impression_2>	Please provide a valid value for 'Diagnosis 2
part of the 'Diagnosis 2' reference table.	( <diagnostic_impression_2>)'.</diagnostic_impression_2>

Subsystem:	Program Participation System
Process Name:	Upload process for the Mental Health Program.
Process Number:	60.150.DUV09
Page:	Page 15 of 37

If <diagnostic_impression_3> element value is not</diagnostic_impression_3>	Please provide a valid value for 'Diagnosis 3
part of the 'Diagnosis 3' reference table.	( <diagnostic_impression_3>)'.</diagnostic_impression_3>
If <diagnostic_impression_4> element value is not part of the 'Diagnosis 4' reference table.</diagnostic_impression_4>	Please provide a valid value for 'Diagnosis 4 ( <diagnostic_impression_4>)'.</diagnostic_impression_4>
If <diagnostic_impression_5> element value is not part of the 'Diagnosis 5' reference table.</diagnostic_impression_5>	Please provide a valid value for 'Diagnosis 5 ( <diagnostic_impression_5>)'.</diagnostic_impression_5>
If <diagnostic_impression_6> element value is not</diagnostic_impression_6>	Please provide a valid value for 'Diagnosis 6
part of the 'Diagnosis 6' reference table	( <diagnostic_impression_6>)'.</diagnostic_impression_6>
If <diagnostic_impression_7> element value is not</diagnostic_impression_7>	Please provide a valid value for 'Diagnosis 7
part of the 'Diagnosis 7' reference table.	( <diagnostic_impression_7>)'.</diagnostic_impression_7>
If <worker_id> element has a value and is more</worker_id>	The value provided in ' <worker_id>' element can</worker_id>
than 10 characters long.	only be '10 characters' long. Please provide a valid
	value for ' <worker_id>'.</worker_id>
If <local_client_id> element has a value and is more</local_client_id>	The value provided in ' <local_client_id>' element can</local_client_id>
than 14 characters long.	only be '14 characters' long. Please provide a valid
and the original detection of the state of t	value for ' <local_client_id>'.</local_client_id>
If <family_id> element has a value and is more than</family_id>	The value provided in ' <family_id>' element can only</family_id>
7 characters long.	be '7 characters' long. Please provide a valid value
- Character long.	for ' <family_id>'.</family_id>
If <street_address1> element value is empty.</street_address1>	Please provide the 'Address Line 1 information
in Surcot_address is climent value is empty.	( <street_address1>)'.</street_address1>
If <street_address1> element has a value and is</street_address1>	The value provided in ' <street_address1>' element</street_address1>
more than 30 characters long.	can only be '30 characters' long. Please provide a
3	valid value for ' <street_address1>'.</street_address1>
If <street_address2> element has a value and is</street_address2>	The value provided in ' <street_address2>' element</street_address2>
more than 30 characters long.	can only be '30 characters' long. Please provide a
g and the state of	valid value for ' <street_address2>'.</street_address2>
If <city> element value is empty.</city>	Please provide the 'City information ( <city>)'.</city>
If <city> element has a value and is more than 30</city>	The value provided in ' <city>' element can only be</city>
characters long.	'30 characters' long. Please provide a valid value for
	' <city>'.</city>
If <telephone_number> element has a value and is</telephone_number>	The value provided in ' <telephone_number>'</telephone_number>
not a number.	element should be a 'numeric'. Please provide a
	valid value for ' <telephone_number>'.</telephone_number>
If <telephone_number> element has a value and is</telephone_number>	The value provided in ' <telephone_number>'</telephone_number>
a number but size is not equal to '10 digits'.	element can only be '10 digits' long. Please provide a
	valid value for ' <telephone_number>'.</telephone_number>
If <zip_code> element value is empty.</zip_code>	Please provide the 'Zip Code ( <zip_code>)'.</zip_code>
If <zip_code> element has a value and is not a</zip_code>	
T 11 SCD OUGE CHAILMING BY VALUE BIRLIS IN A	l The value provided in ' <zip code="">' element should = 1</zip>
·	The value provided in ' <zip_code>' element should be a 'numeric'. Please provide a valid value for</zip_code>
number.	be a 'numeric'. Please provide a valid value for
number.	be a 'numeric'. Please provide a valid value for ' <zip_code>'.</zip_code>
number.  If <zip_code> element has a value and is a number</zip_code>	be a 'numeric'. Please provide a valid value for ' <zip_code>'.  The value provided in '<zip_code>' element can only</zip_code></zip_code>
number.	be a 'numeric'. Please provide a valid value for ' <zip_code>'.  The value provided in '<zip_code>' element can only be '9 digits' long. Please provide a valid value for</zip_code></zip_code>
number.  If <zip_code> element has a value and is a number but size is more than 9 digits.</zip_code>	be a 'numeric'. Please provide a valid value for ' <zip_code>'.  The value provided in '<zip_code>' element can only be '9 digits' long. Please provide a valid value for '<zip_code>'.</zip_code></zip_code></zip_code>
number.  If <zip_code> element has a value and is a number but size is more than 9 digits.  If <zip_code> element has a value and is a number</zip_code></zip_code>	be a 'numeric'. Please provide a valid value for ' <zip_code>'.  The value provided in '<zip_code>' element can only be '9 digits' long. Please provide a valid value for '<zip_code>'.  'Zip Code' should be '5 digits or 9 digits' long. Please</zip_code></zip_code></zip_code>
number.  If <zip_code> element has a value and is a number but size is more than 9 digits.</zip_code>	be a 'numeric'. Please provide a valid value for ' <zip_code>'.  The value provided in '<zip_code>' element can only be '9 digits' long. Please provide a valid value for '<zip_code>'.  'Zip Code' should be '5 digits or 9 digits' long. Please provide a '5 digits or 9 digits' value for 'Zip Code</zip_code></zip_code></zip_code>
number.  If <zip_code> element has a value and is a number but size is more than 9 digits.  If <zip_code> element has a value and is a number but size is not equal to '5 digits' or '9 digits'.</zip_code></zip_code>	be a 'numeric'. Please provide a valid value for ' <zip_code>'.  The value provided in '<zip_code>' element can only be '9 digits' long. Please provide a valid value for '<zip_code>'.  'Zip_code&gt;'.  'Zip Code' should be '5 digits or 9 digits' long. Please provide a '5 digits or 9 digits' value for 'Zip Code (<zip_code>)'.</zip_code></zip_code></zip_code></zip_code>
number.  If <zip_code> element has a value and is a number but size is more than 9 digits.  If <zip_code> element has a value and is a number but size is not equal to '5 digits' or '9 digits'.  If   If <br <="" td=""/><td>be a 'numeric'. Please provide a valid value for '<zip_code>'.  The value provided in '<zip_code>' element can only be '9 digits' long. Please provide a valid value for '<zip_code>'.  'Zip_code&gt;'.  'Zip Code' should be '5 digits or 9 digits' long. Please provide a '5 digits or 9 digits' value for 'Zip Code (<zip_code>)'.  As 'Episode' has a value of 'S' for 'BRC Target</zip_code></zip_code></zip_code></zip_code></td></zip_code></zip_code>	be a 'numeric'. Please provide a valid value for ' <zip_code>'.  The value provided in '<zip_code>' element can only be '9 digits' long. Please provide a valid value for '<zip_code>'.  'Zip_code&gt;'.  'Zip Code' should be '5 digits or 9 digits' long. Please provide a '5 digits or 9 digits' value for 'Zip Code (<zip_code>)'.  As 'Episode' has a value of 'S' for 'BRC Target</zip_code></zip_code></zip_code></zip_code>
number.  If <zip_code> element has a value and is a number but size is more than 9 digits.  If <zip_code> element has a value and is a number but size is not equal to '5 digits' or '9 digits'.  If   If   -target_population&gt; element has value of 'S' and also there is at least one 'Consumer Status</zip_code></zip_code>	be a 'numeric'. Please provide a valid value for ' <zip_code>'.  The value provided in '<zip_code>' element can only be '9 digits' long. Please provide a valid value for '<zip_code>'.  'Zip_code&gt;'.  'Zip Code' should be '5 digits or 9 digits' long. Please provide a '5 digits or 9 digits' value for 'Zip Code (<zip_code>)'.  As 'Episode' has a value of 'S' for 'BRC Target Population' in DB or for the</zip_code></zip_code></zip_code></zip_code>
number.  If <zip_code> element has a value and is a number but size is more than 9 digits.  If <zip_code> element has a value and is a number but size is not equal to '5 digits' or '9 digits'.  If   If  </zip_code></zip_code>	be a 'numeric'. Please provide a valid value for ' <zip_code>'.  The value provided in '<zip_code>' element can only be '9 digits' long. Please provide a valid value for '<zip_code>'.  'Zip_code&gt;'.  'Zip Code' should be '5 digits or 9 digits' long. Please provide a '5 digits or 9 digits' value for 'Zip Code (<zip_code>)'.  As 'Episode' has a value of 'S' for 'BRC Target Population' in DB or for the '(<brc_target_population>)' element in the XML, a</brc_target_population></zip_code></zip_code></zip_code></zip_code>
number.  If <zip_code> element has a value and is a number but size is more than 9 digits.  If <zip_code> element has a value and is a number but size is not equal to '5 digits' or '9 digits'.  If   If   -target_population&gt; element has value of 'S' and also there is at least one 'Consumer Status</zip_code></zip_code>	be a 'numeric'. Please provide a valid value for ' <zip_code>'.  The value provided in '<zip_code>' element can only be '9 digits' long. Please provide a valid value for '<zip_code>'.  'Zip_code&gt;'.  'Zip Code' should be '5 digits or 9 digits' long. Please provide a '5 digits or 9 digits' value for 'Zip Code (<zip_code>)'.  As 'Episode' has a value of 'S' for 'BRC Target Population' in DB or for the '( cytoc_target_population&gt;)' element in the XML, a new 'Consumer Status Report' cannot be added to</zip_code></zip_code></zip_code></zip_code>
number.  If <zip_code> element has a value and is a number but size is more than 9 digits.  If <zip_code> element has a value and is a number but size is not equal to '5 digits' or '9 digits'.  If   If   digits' or '9 digits'.  If   digits' or '9 digits'.</zip_code></zip_code>	be a 'numeric'. Please provide a valid value for ' <zip_code>'.  The value provided in '<zip_code>' element can only be '9 digits' long. Please provide a valid value for '<zip_code>'.  'Zip_code&gt;'.  'Zip Code' should be '5 digits or 9 digits' long. Please provide a '5 digits or 9 digits' value for 'Zip Code (<zip_code>)'.  As 'Episode' has a value of 'S' for 'BRC Target Population' in DB or for the '( '( brc_target_population&gt;)' element in the XML, a new 'Consumer Status Report' cannot be added to this 'Episode'.</zip_code></zip_code></zip_code></zip_code>
number.  If <zip_code> element has a value and is a number but size is more than 9 digits.  If <zip_code> element has a value and is a number but size is not equal to '5 digits' or '9 digits'.  If   If  </zip_code></zip_code>	be a 'numeric'. Please provide a valid value for ' <zip_code>'.  The value provided in '<zip_code>' element can only be '9 digits' long. Please provide a valid value for '<zip_code>'.  'Zip_code&gt;'.  'Zip Code' should be '5 digits or 9 digits' long. Please provide a '5 digits or 9 digits' value for 'Zip Code (<zip_code>)'.  As 'Episode' has a value of 'S' for 'BRC Target Population' in DB or for the '( cytoc_target_population&gt;)' element in the XML, a new 'Consumer Status Report' cannot be added to</zip_code></zip_code></zip_code></zip_code>

Subsystem:	Program Participation System
Process Name:	Upload process for the Mental Health Program.
Process Number:	60.150.DUV09
Page:	Page 16 of 37

<pre><diagnostic_impression_3>,</diagnostic_impression_3></pre>	<pre>'<diagnostic_impression_1>,</diagnostic_impression_1></pre>
<pre><diagnostic_impression_4>,</diagnostic_impression_4></pre>	<diagnostic_impression_2>,</diagnostic_impression_2>
<diagnostic_impression_5>,</diagnostic_impression_5>	<diagnostic_impression_3>,</diagnostic_impression_3>
<diagnostic_impression_6>,</diagnostic_impression_6>	<diagnostic_impression_4>,</diagnostic_impression_4>
<pre><diagnostic_impression_7>' elements have same</diagnostic_impression_7></pre>	<pre><diagnostic_impression_5>,</diagnostic_impression_5></pre>
'Diagnoses Code' value.	<pre><diagnostic_impression_6>,</diagnostic_impression_6></pre>
Diagnoses Code value.	
	<pre><diagnostic_impression_7>' elements have same</diagnostic_impression_7></pre>
	value.
If 'Diagnoses Code 1' is not present but one of the	'Diagnoses Codes' must be specified in order.
' <diagnostic_impression_2>,</diagnostic_impression_2>	Please make sure 'Diagnosis Code 1' has value in
<pre><diagnostic_impression_3>,</diagnostic_impression_3></pre>	the database or specified in the XML file, before
<pre><diagnostic_impression_4>' elements have a value.</diagnostic_impression_4></pre>	specifying any value for ' <diagnostic_impression_2>,</diagnostic_impression_2>
	<pre><diagnostic_impression_3>,</diagnostic_impression_3></pre>
	<pre><diagnostic_impression_4>' elements.</diagnostic_impression_4></pre>
If 'Diagnoses code 2' is not present but one of the	'Diagnoses Codes' must be specified in order.
' <diagnostic 3="" impression="">,</diagnostic>	Please make sure 'Diagnosis Code 2' has value in
<pre><diagnostic_impression_4>' elements have a value.</diagnostic_impression_4></pre>	the database or specified in the XML file, before
	specifying any value for ' <diagnostic_impression_3>,</diagnostic_impression_3>
	<pre><diagnostic_impression_4>' elements.</diagnostic_impression_4></pre>
If 'Diagnoses code 3' is not present but	'Diagnoses Codes' must be specified in order.
' <diagnostic_impression_4>' element has a value.</diagnostic_impression_4>	Please make sure 'Diagnosis Code 3' has value in
	the database or specified in the XML file, before
	specifying any value for ' <diagnostic_impression_4>'</diagnostic_impression_4>
	element.
If ' <diagnostic_impression_5>' element has a value</diagnostic_impression_5>	'Diagnosis Code 5 ( <diagnostic_impression_5>)' can</diagnostic_impression_5>
but none of the 'Diagnoses Code 1, Diagnoses	be specified only when one of the 'Diagnosis Code 1,
Code 2, Diagnoses Code 3, Diagnoses Code 4'	Diagnosis Code 2, Diagnosis Code 3, Diagnosis
are present in the database or none of the elements	Code 4' are present in the database or one of the
' <diagnostic_impression_1>,</diagnostic_impression_1>	' <diagnostic_impression_1>,</diagnostic_impression_1>
<pre><diagnostic_impression_2>,</diagnostic_impression_2></pre>	<pre><diagnostic_impression_2>,</diagnostic_impression_2></pre>
<pre><diagnostic_impression_3>,</diagnostic_impression_3></pre>	<pre><diagnostic_impression_3>,</diagnostic_impression_3></pre>
<pre><diagnostic_impression_4>' have a value.</diagnostic_impression_4></pre>	<pre><diagnostic_impression_4>' elements have value</diagnostic_impression_4></pre>
	specified in the XML.
If ' <diagnostic 6="" impression="">' element has a value</diagnostic>	'Diagnosis Code 6 ( <diagnostic_impression_6>)' can</diagnostic_impression_6>
but none of the 'Diagnoses Code 1, Diagnoses	be specified only when one of the 'Diagnosis Code 1,
Code 2, Diagnoses Code 3, Diagnoses Code 4'	Diagnosis Code 2, Diagnosis Code 3, Diagnosis
are present in the database or none of the elements	Code 4' are present in the database or one of the
' <diagnostic_impression_1>,</diagnostic_impression_1>	' <diagnostic_impression_1>,</diagnostic_impression_1>
<pre><diagnostic_impression_2>,</diagnostic_impression_2></pre>	<diagnostic_impression_2>,</diagnostic_impression_2>
<pre><diagnostic_impression_3>,</diagnostic_impression_3></pre>	<pre><diagnostic_impression_3>,</diagnostic_impression_3></pre>
<pre><diagnostic_impression_4>' have a value.</diagnostic_impression_4></pre>	<pre><diagnostic_impression_4>' elements have value</diagnostic_impression_4></pre>
	specified in the XML.
If ' <diagnostic_impression_7>' element has a value</diagnostic_impression_7>	'Diagnosis Code 7 ( <diagnostic_impression_7>)' can</diagnostic_impression_7>
but none of the 'Diagnoses Code 1, Diagnoses	be specified only when one of the 'Diagnosis Code 1,
Code 2, Diagnoses Code 3, Diagnoses Code 4'	Diagnosis Code 2, Diagnosis Code 3, Diagnosis
are present in the database or none of the elements	Code 4' are present in the database or one of the
' <diagnostic_impression_1>,</diagnostic_impression_1>	' <diagnostic_impression_1>,</diagnostic_impression_1>
<diagnostic_impression_2>,</diagnostic_impression_2>	<diagnostic_impression_2>,</diagnostic_impression_2>
<pre><diagnostic_impression_3>,</diagnostic_impression_3></pre>	<diagnostic_impression_3>,</diagnostic_impression_3>
<pre><diagnostic_impression_4>' have a value.</diagnostic_impression_4></pre>	<pre><diagnostic_impression_4>' elements have value</diagnostic_impression_4></pre>
	specified in the XML.
If 'Diagnoses code 5' is not present but one of the	'Diagnoses Codes' must be specified in order.
' <diagnostic_impression_6>,</diagnostic_impression_6>	Please make sure 'Diagnosis Code 5' has value in
<pre><diagnostic_impression_7>' elements have a value.</diagnostic_impression_7></pre>	the database or specified in the XML file, before
	specifying any value for ' <diagnostic 6="" impression="">,</diagnostic>
1	specifying any value for subgriceation impression or,

Subsystem:	Program Participation System
Process Name:	Upload process for the Mental Health Program.
Process Number:	60.150.DUV09
Page:	Page 17 of 37

	<pre><diagnostic 7="" impression="">' elements.</diagnostic></pre>
If 'Diagnoses code 6' is not present but  ' <diagnostic_impression_7>' elements have a  value.</diagnostic_impression_7>	'Diagnoses Codes' must be specified in order. Please make sure 'Diagnosis Code 6' has value in the database or specified in the XML file, before specifying any value for ' <diagnostic_impression_7>' elements.</diagnostic_impression_7>
If <pre>presenting_problem_1&gt; element value is not part of the 'Presenting Problem' reference table.</pre>	Please provide a valid value for 'Presenting Problem 1 ( <pre>problem_1&gt;)'.</pre>
If <pre>presenting_problem_2&gt; element value is not part of the 'Presenting Problem' reference table.</pre>	Please provide a valid value for 'Presenting Problem 2 ( <pre>problem_2&gt;)'.</pre>
If <pre>presenting_problem_3&gt; element value is not part of the 'Presenting Problem' reference table.</pre>	Please provide a valid value for 'Presenting Problem 3 ( <pre>problem_3&gt;)'.</pre>
If 'Presenting Problem 1' is not present but one of the ' <pre>resenting_problem_2&gt;,</pre>	'Presenting Problems' must be specified in order. Please make sure 'Presenting Problem 1' has value in the database or specified in the XML file, before specifying any value for ' <pre>resenting_problem_2&gt;, <pre>resenting_problem_3&gt;' elements.</pre></pre>
If 'Presenting Problem 2' is not present but ' <pre>'<pre>resenting_problem_3&gt;' element have a value.</pre></pre>	'Presenting Problems' must be specified in order. Please make sure 'Presenting Problem 2' has value in the database or specified in the XML file, before specifying value for ' <pre>resenting_problem_3&gt;' element.</pre>
If <race_code1> has a value and is not equal to 'A (or) B (or) W (or) P (or) I'.</race_code1>	Valid values for ' <race_code1>' element are 'A (or) B (or) W (or) P (or) I'. Please provide a valid value.</race_code1>
If <race_code2> has a value and is not equal to 'A (or) B (or) W (or) P (or) I'.</race_code2>	Valid values for ' <race_code2>' element are 'A (or) B (or) W (or) P (or) I'. Please provide a valid value.</race_code2>
If <race_code3> has a value and is not equal to 'A (or) B (or) W (or) P (or) I'.</race_code3>	Valid values for ' <race_code3>' element are 'A (or) B (or) W (or) P (or) I'. Please provide a valid value.</race_code3>
If <race_code4> has a value and is not equal to 'A (or) B (or) W (or) P (or) I'.</race_code4>	Valid values for ' <race_code4>' element are 'A (or) B (or) W (or) P (or) I'. Please provide a valid value.</race_code4>
If <race_code5> has a value and is not equal to 'A (or) B (or) W (or) P (or) I'.</race_code5>	Valid values for ' <race_code5>' element are 'A (or) B (or) W (or) P (or) I'. Please provide a valid value.</race_code5>
If <unknown_race> has a value and is not equal to 'Y'.</unknown_race>	Valid values for ' <unknown_race>' element are 'Y'. Please provide a valid value.</unknown_race>
If <hispanic_latino> has a value and is not equal to 'Y' or 'N'.</hispanic_latino>	Valid values for ' <hispanic_latino>' element are 'Y (or) N'. Please provide a valid value.</hispanic_latino>
If <non_hispanic_latino> has a value and is not equal to 'Y' or 'N'.</non_hispanic_latino>	Valid values for ' <non_hispanic_latino>' element are 'Y (or) N'. Please provide a valid value.</non_hispanic_latino>
If <unknown_ethnicity> has a value and is not equal to 'Y' or 'N'.</unknown_ethnicity>	Valid values for ' <unknown_ethnicity>' element are 'Y (or) N'. Please provide a valid value.</unknown_ethnicity>
If 'Race Code 1' is not present but one of the ' <race_code2>, <race_code3>, <race_code4>, <race_code5>' elements have a value.</race_code5></race_code4></race_code3></race_code2>	'Race Codes' must be specified in order. Please make sure 'Race Code 1' has value in the database or specified in the XML file, before specifying any value for ' <race_code2>, <race_code3>, <race_code4>, <race_code5>' elements.</race_code5></race_code4></race_code3></race_code2>
If 'Race Code 2' is not present but one of the ' <race_code3>, <race_code4>, <race_code5>' elements have a value.</race_code5></race_code4></race_code3>	'Race Codes' must be specified in order. Please make sure 'Race Code 2' has value in the database or specified in the XML file, before specifying any value for ' <race_code3>, <race_code4>, <race_code5>' elements.</race_code5></race_code4></race_code3>
If 'Race Code 3' is not present but one of the ' <race_code4>, <race_code5>' elements have a value.</race_code5></race_code4>	'Race Codes' must be specified in order. Please make sure 'Race Code 3' has value in the database or specified in the XML file, before specifying any value for ' <race_code4>, <race_code5>' elements.</race_code5></race_code4>

Subsystem:	Program Participation System
Process Name:	Upload process for the Mental Health Program.
Process Number:	60.150.DUV09
Page:	Page 18 of 37

If 'Race Code 4' is not present but the ' <race_code5>' elements has a value.</race_code5>	'Race Codes' must be specified in order. Please make sure 'Race Code 4' has value in the database or specified in the XML file, before specifying any value for ' <race_code5>' elements.</race_code5>
If more than one of the ' <race_code1>, <race_code2>, <race_code3>, <race_code4>, <race_code5>' elements have same value.</race_code5></race_code4></race_code3></race_code2></race_code1>	'Race Codes' cannot have duplicates. Please make sure no two of the ' <race_code1>, <race_code2>, <race_code3>, <race_code4>, <race_code5>' elements have same value.</race_code5></race_code4></race_code3></race_code2></race_code1>
If <episode_id> element has a value and is not in the '<mci id="">_<agency id="">_<episode type="">_<episode number="" sequence="">' format.</episode></episode></agency></mci></episode_id>	'Episode ID' should be in the ' <mci id="">_<agency id="">_<episode type="">_<episode number="" sequence="">' format. Please provide a valid value for 'Episode ID (<episode_id>)'.</episode_id></episode></episode></agency></mci>
If more than one of the ' <diagnostic_impression_1>, <diagnostic_impression_2>, <diagnostic_impression_3>, <diagnostic_impression_4>, <diagnostic_impression_5>, <diagnostic_impression_6>, <diagnostic_impression_7>' elements have same value.</diagnostic_impression_7></diagnostic_impression_6></diagnostic_impression_5></diagnostic_impression_4></diagnostic_impression_3></diagnostic_impression_2></diagnostic_impression_1>	'Diagnoses Codes' cannot have duplicates. Please make sure no two of the ' <diagnostic_impression_1>, <diagnostic_impression_2>, <diagnostic_impression_3>, <diagnostic_impression_4>, <diagnostic_impression_5>, <diagnostic_impression_6>, <diagnostic_impression_7>' elements have same value.</diagnostic_impression_7></diagnostic_impression_6></diagnostic_impression_5></diagnostic_impression_4></diagnostic_impression_3></diagnostic_impression_2></diagnostic_impression_1>
If more than one of the ' <pre>resenting_problem_1&gt;,   <pre>cpresenting_problem_2&gt;, &lt; presenting_problem_3&gt;' elements have same value.</pre></pre>	'Presenting Problems' cannot have duplicates. Please make sure no two of the ' <pre>'<pre>'<pre>cpresenting_problem_1&gt;, <pre>cpresenting_problem_2&gt;,</pre> <pre>c presenting_problem_3&gt;' elements have same value.</pre></pre></pre></pre>
If more than one of the ' <characteristic1>, <characteristic2>, <characteristic3>' elements have same value.</characteristic3></characteristic2></characteristic1>	'Characteristics Codes' cannot have duplicates. Please make sure no two of the ' <characteristic1>, <characteristic2>, <characteristic3>' elements have same value.</characteristic3></characteristic2></characteristic1>
If more than one of the  ' <diagnosis_code_principal>,&lt; diagnostic_impression_1&gt;, &lt; diagnostic_impression_2&gt;, &lt; diagnostic_impression_3&gt;&lt; diagnostic_impression_4&gt;' elements have same value.  If <episode_end_date> element is entered and if last service added based on SPC Start Date and SPC End Date then SPC End Reason Code must not be 19.</episode_end_date></diagnosis_code_principal>	A duplicate diagnosis code specified in ' <diagnosis_code_principal>, <diagnostic_impression_1>, <diagnostic_impression_2>, <diagnostic_impression_3> <diagnostic_impression_4> 'elements. Please submit unique diagnosis codes.  We will get single/multiple error messages for this condition as below – This episode cannot be closed as the service with an SPC Start Date of XX/XX/XXXX, SPC Code of XXX, Provider of XXXXX and Record Id of XXXXXX has not been closed with an SPC End Reason Code other</diagnostic_impression_4></diagnostic_impression_3></diagnostic_impression_2></diagnostic_impression_1></diagnosis_code_principal>
If Episode Start date is after the cutoff date then agency of Responsibility is Mandatory else it's optional.	than 19 and/or SPC End Date.  Please provide a valid value for 'Agency of Responsibility ( <agency_responsibility _id="">)'.</agency_responsibility>
For 'Primary MH Diagnosis Code - Axis I or II' - The ICD9 or DSM4 can no longer be entered after the cutoff date.  For 'Diagnosis 1' - The ICD9 or DSM4 can no longer be entered after the cutoff date.	For 'Primary MH Diagnosis Code - Axis I or II' - The ICD9 or DSM4 can no longer be entered, please enter a valid ICD10 or DSM5 code.  For 'Diagnosis 1' - The ICD9 or DSM4 can no longer be entered, please enter a valid ICD10 or DSM5 code.

Subsystem:	Program Participation System
Process Name:	Upload process for the Mental Health Program.
Process Number:	60.150.DUV09
Page:	Page 19 of 37

For 'Diagnosis 2'- The ICD9 or DSM4 can no longer be entered after the cutoff date.	For 'Diagnosis 2' - The ICD9 or DSM4 can no longer be entered, please enter a valid ICD10 or DSM5 code.
For 'Diagnosis 3' - The ICD9 or DSM4 can no longer be entered after the cutoff date.	For 'Diagnosis 3' - The ICD9 or DSM4 can no longer be entered, please enter a valid ICD10 or DSM5 code.
For 'Diagnosis 4'- The ICD9 or DSM4 can no longer be entered after the cutoff date.	For 'Diagnosis 4' - The ICD9 or DSM4 can no longer be entered, please enter a valid ICD10 or DSM5 code.
For 'Diagnosis 5" - The ICD9 or DSM4 can no longer be entered after the cutoff date.	For 'Diagnosis 5' - The ICD9 or DSM4 can no longer be entered, please enter a valid ICD10 or DSM5 code.
For 'Diagnosis 6' - The ICD9 or DSM4 can no longer be entered after the cutoff date.	For 'Diagnosis 6' - The ICD9 or DSM4 can no longer be entered, please enter a valid ICD10 or DSM5 code.
For 'Diagnosis 7'- The ICD9 or DSM4 can no longer be entered after the cutoff date.	For 'Diagnosis 7' - The ICD9 or DSM4 can no longer be entered, please enter a valid ICD10 or DSM5 code.

#### **Consumer Status Report page:**

This page will have the health reporting information of an individual/participant to help fulfill the State's reporting requirements. This information will be collected every six months from the individual/participant.

This page consists of 'Health Report Information' and 'Daily Activities' sections. When this information is provided in the XML, it will be available online in this page of PPS application after the processing. Following are some of rules related to 'Consumer Status Report' page:

- 'Consumer Status Report' date is required whenever a new 'Episode' is created through 'Upload' batch.
- System should update existing 'Consumer Status Report' record. System should first check reporting
  date from file and then compare it with reporting date from database for same individual (within same
  agency). If reporting date is same then system should update the record in the database and if
  reporting date is different then it should create a new record for Consumer Status report data. If the
  more recent data has blank XML fields in the input file, then the older data values for those XML fields
  will not be overwritten. Modified as per PCR 61402.
- The report date cannot be less than the 'Episode Start Date'. This means the system will allow adding 'Consumer Status Report's' after the 'Episode' is started.
- The report date cannot be greater than the 'Episode End Date'. This means, the system shall not allow adding new 'Consumer Status Report' after an episode is closed.
- The system shall obtain the consumer status data sequentially. This means, the system shall not allow the creation of a new consumer status report before an existing status report.
- 'Daily Activities' must be specified in order. This means the elements '<daily\_activity\_1>, <daily\_activity\_2>, <daily\_activity\_3>' must have values one after the other. 'Daily Activity 3' cannot be specified until 'Daily Activity 2,' and 'Daily Activity 1' have a value, and similarly 'Daily Activity 2' cannot be specified until 'Daily Activity 1' has a value.
- Based on Report Date and Cut-off Date, Employment and Living Situation look up values will change as below:

Subsystem:	Program Participation System
Process Name:	Upload process for the Mental Health Program.
Process Number:	60.150.DUV09
Page:	Page 20 of 37

- Cut-off date in PROD 05/01/2014.
  - a) For report date prior to the cut-off date only the old values will be accepted.
  - b) For a report date on or after the cut-off date only the new values will be accepted.

#### The old values for Employment Status are (Before the Cutoff Date PCR 67447)

- 01 Competitive
- 02 Temporary
- 03 Supported
- 04 Sheltered
- 05 Prevocational activity
- 06 Not working seeking employment
- 07 Unemployed/retired/uninterested in working
- 08 Other status homemaker, student, caregiver, disabled
- 09 Not in the labor force

## The new values for Employment Status are

- 1 Full-time competitive (35 or more hrs/wk)
- 2 Part-time competitive (less than 35 hrs/wk)
- 3 Unemployed (looking for work past 30 days)
- 5 Not in the labor force homemaker
- 6 Not in the labor force student
- 7 Not in the labor force retired
- 8 Not in the labor force disabled
- 9 Not in the labor force jail, prison or institution
- Not in the labor force sheltered employment
- 11 Not in the labor force other reason
- 12 Supported competitive employment

#### Both old and new values:

98 Not applicable - Children 15 and under 99 Unknown

# The old values for the Living Arrangement are:

- 101 Street or shelter
- 102 Private residence or household
- 103 Supported or semi-supervised residence
- 104 Specialized facility on-site supervision
- 105 Other institution
- 106 Jail or correctional facility
- 99 Unknown

### The new values for the Living Arrangement are:

- 1 Street, shelter, no fixed address, homeless
- 2 Private residence w/out supervision (ADULTS ONLY)
- 3 Supported residence (ADULTS ONLY)
- 4 Supervised licensed residential facility
- 5 Institutional setting, hospital, nursing home
- 6 Jail or correctional facility
- 7 Living with biological or adoptive parents

Subsystem:	Program Participation System
Process Name:	Upload process for the Mental Health Program.
Process Number:	60.150.DUV09
Page:	Page 21 of 37

- 8 Child under age 18 living with relatives, friends
- 9 Foster home
- 10 Crisis stabilization home/center
- 11 Other living arrangement
- 99 Unknown
- We added cutoff date for 'Number of Arrests in past 30 days' and 'Number of arrests in past 6 months' fields.
- If 'Report Date' is before the cutoff date then 'Number of Arrests in past 30 days' and 'Number of arrests in past 6 months' must not be entered.
- Null values cannot be stored for integer fields so we are saving 99 in the database for above case and loading of the page we display empty fields.
- If 'Report Date' is on or after the cutoff date then 'Number of Arrests in past 30 days' and 'Number of arrests in past 6 months' must be entered.

Following are the XML elements that are related to 'Consumer Status Report' page:

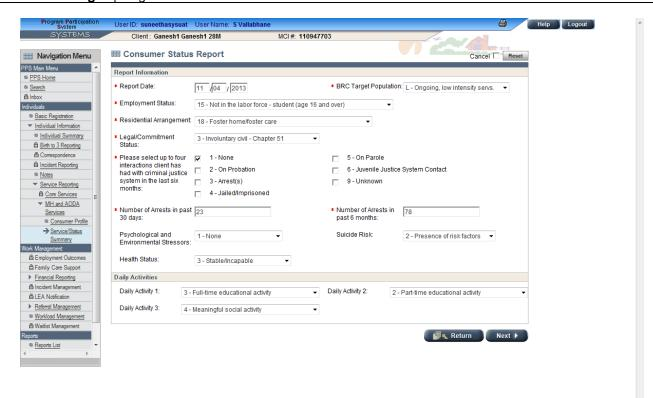
```
<brc_target_population_update>
<commitment status update>
<criminal_justice_system_1>
<criminal_justice_system_2>
<criminal justice system 3>
<criminal_justice_system_4>
<daily activity 1>
<daily activity 2>
<daily_activity_3>
<employment>
<health status>
<report_date>
<residential arrangement>
<suicide_risk>
<number_of_arrests_in_past_30_days>
<number of arrests in past 6 months>
```

Following are the required elements for 'Consumer Status Report' page:

- For 'Report Information' section following elements are required,
  - o <report date>
  - o <br/> <
  - o <employment>
  - o <residential\_arrangement>
  - o <commitment\_status\_update>

At least one/more of the '<criminal\_justice\_system\_1>, <criminal\_justice\_system\_2>, <criminal\_justice\_system\_3>, <criminal\_justice\_system\_4>' elements.Following is the screen shot of the online 'Consumer Status Report' page:

Subsystem:	Program Participation System
Process Name:	Upload process for the Mental Health Program.
Process Number:	60.150.DUV09
Page:	Page 22 of 37



Following are the field level edits/validations for 'Consumer Status Report' page:

Conditions	Error Description
If 'Episode' into which this 'Consumer Status Report'	A new 'Consumer Status Report' cannot be added
will be added has 'Episode End Date.'	to a closed 'Episode'.
If <report_date> element value is empty.</report_date>	Please provide the 'Report Date ( <report_date>)'.</report_date>
If brc_target_population_update> element value is	Please provide the 'BRC Target Population Update
empty.	( <brc_target_population_update>)'.</brc_target_population_update>
If <employment> element value is empty.</employment>	Please provide the 'Employment Status
	( <employment>)'.</employment>
If <residential_arrangement> element value is empty.</residential_arrangement>	Please provide the 'Residential Arrangement
	( <residential_arrangement>)'.</residential_arrangement>
If <commitment_status_update> element value is</commitment_status_update>	Please provide the 'Legal/Commitment Status
empty.	( <commitment_status_update>)'.</commitment_status_update>
If none of the ' <criminal_justice_system_1>,</criminal_justice_system_1>	Please provide the 'Criminal Justice Interaction/s',
<pre><criminal_justice_system_2>,</criminal_justice_system_2></pre>	a value for at least one of the
<pre><criminal_justice_system_3>,</criminal_justice_system_3></pre>	' <criminal_justice_system_1>,</criminal_justice_system_1>
<pre><criminal_justice_system_4>' elements have a value.</criminal_justice_system_4></pre>	<pre><criminal_justice_system_2>,</criminal_justice_system_2></pre>
	<pre><criminal_justice_system_3>,</criminal_justice_system_3></pre>
	<pre><criminal_justice_system_4>' elements.</criminal_justice_system_4></pre>
If date provided in <report_date> element is not a</report_date>	The value provided in ' <report_date>' should be a</report_date>
valid date or if the date is not between 01/01/1900	Date in 'yyyy-mm-dd' format and should be
and 12/31/2099.	between '1900-01-01' and '2099-12-31'. Please
	provide a valid date for ' <report_date>'.</report_date>
If date provided in <report_date> is a valid date but is</report_date>	'Report Date' cannot be a future date. Please

Subsystem:	Program Participation System
Process Name:	Upload process for the Mental Health Program.
Process Number:	60.150.DUV09
Page:	Page 23 of 37

	The Public Control of the Control of
a future date	provide a valid 'Report Date ( <report_date>)'.</report_date>
If <report_date> element has valid date and is less</report_date>	'Report Date' cannot be less than 'Episode Start
than the 'Episode Start Date.'	Date', please provide a valid 'Report Date
	( <report_date>)'.</report_date>
If <report_date> element has valid date and is greater</report_date>	'Report Date' cannot be greater than 'Episode End
than the 'Episode End Date.'	Date', please provide a valid 'Report Date
	( <report_date>)'.</report_date>
If brc_target_population_update> element value is	Please provide a valid value for 'BRC Target
not part of the 'BRC Target Population Update'	Population Update
reference table.	<pre> c_target_population_update&gt;'.</pre>
If <employment> element value is not part of the</employment>	Please provide a valid value for 'Employment
'Employment Status' reference table.	Status <employment>'.</employment>
If <residential_arrangement> element value is not part</residential_arrangement>	Please provide a valid value for 'Residential
of the 'Residential Arrangement' reference table.	Arrangement <residential_arrangement>'.</residential_arrangement>
If <commitment_status_update> element value is not</commitment_status_update>	Please provide a valid value for 'Commitment
part of the 'Legal/Commitment Status' reference table.	Status Upadate <commitment_status_update>'.</commitment_status_update>
If <suicide_risk> element value is not part of the</suicide_risk>	Please provide a valid value for 'Suicide Risk
'Suicide Risk' reference table.	<suicide_risk>'.</suicide_risk>
If <health_status> element value is not part of the</health_status>	Please provide a valid value for 'Health Status
'Health Status' reference table.	<health_status>'.</health_status>
If <number_of_arrests_in_past_30_days> element</number_of_arrests_in_past_30_days>	Please provide the
value is empty.	'number_of_arrests_in_past_30_days information
	( <number_of_arrests_in_past_30_days>)'.</number_of_arrests_in_past_30_days>
If <number_of_arrests_in_past_6_months> element</number_of_arrests_in_past_6_months>	Please provide the
value is empty.	'number_of_arrests_in_past_6_months information
	( <number_of_arrests_in_past_6_months>)'.</number_of_arrests_in_past_6_months>
If <daily_activity_1> element value is not part of the</daily_activity_1>	Please provide a valid value for 'Daily Activity 1
'Daily Activity 1' reference table.	<daily_activity1>'.</daily_activity1>
If <daily_activity_2> element value is not part of the</daily_activity_2>	Please provide a valid value for 'Daily Activity 2
'Daily Activity 2' reference table.	<daily_activity2>'.</daily_activity2>
If <daily_activity_3> element value is not part of the</daily_activity_3>	Please provide a valid value for 'Daily Activity 3
'Daily Activity 3' reference table.	<daily_activity3>'.</daily_activity3>
If 'Daily Activity 1' is not present but one of the	'Daily Activities' must be specified in order. Please
' <daily_activity_2>, <daily_activity_3>' elements have</daily_activity_3></daily_activity_2>	make sure 'Daily Activity 1' has value in the
a value.	database or specified in the XML file, before
	specifying any value for ' <daily_activity_2>,</daily_activity_2>
	<a href="daily_activity_3"><daily_activity_3< a=""> elements.</daily_activity_3<></a>
If 'Daily Activity 2' is not present but	'Daily Activities' must be specified in order. Please
' <daily_activity_3>' element has a value.</daily_activity_3>	make sure 'Daily Activity 2' has value in the
	database or specified in the XML file, before
	specifying value for ' <daily_activity_3>' element.</daily_activity_3>
If <criminal_justice_system_1> has a value and is not</criminal_justice_system_1>	Valid values for ' <criminal_justice_system_1>'</criminal_justice_system_1>
one of the '1 (or) 2 (or) 3 (or) 4 (or) 5 (or) 6 (or) 9'.	element are '1 (or) 2 (or) 3 (or) 4 (or) 5 (or) 6 (or)
	9'. Please provide a valid value.
If <criminal_justice_system_2> has a value and is not</criminal_justice_system_2>	Valid values for ' <criminal_justice_system_2>'</criminal_justice_system_2>
one of the '2 (or) 3 (or) 4 (or) 5 (or) 6'.	element are '2 (or) 3 (or) 4 (or) 5 (or) 6'. Please
	provide a valid value.
If< criminal_justice_system_3> has a value and is not	Valid values for ' <criminal_justice_system_3>'</criminal_justice_system_3>
one of the '2 (or) 3 (or) 4 (or) 5 (or) 6'.	element are '2 (or) 3 (or) 4 (or) 5 (or) 6'. Please
	provide a valid value.
If< criminal_justice_system_4> has a value and is not	Valid values for ' <criminal_justice_system_4>'</criminal_justice_system_4>
one of the '2 (or) 3 (or) 4 (or) 5 (or) 6'.	element are '2 (or) 3 (or) 4 (or) 5 (or) 6'. Please
	provide a valid value.
If 'Criminal Justice System Interaction 1' is not	'Criminal Justice System Interactions' must be

Subsystem:	Program Participation System
Process Name:	Upload process for the Mental Health Program.
Process Number:	60.150.DUV09
Page:	Page 24 of 37

present but one of the ' <criminal_justice_system_2>, <criminal_justice_system_3>, <criminal_justice_system_4>' elements have a value.  If 'Criminal Justice System Interaction 2' is not present but one of the '<criminal_justice_system_3>, <criminal_justice_system_4>' elements have a value.</criminal_justice_system_4></criminal_justice_system_3></criminal_justice_system_4></criminal_justice_system_3></criminal_justice_system_2>	specified in order. Please make sure 'Criminal Justice System Interaction 1' has value in the database or specified in the XML file, before specifying any value for ' <criminal_justice_system_2>, <criminal_justice_system_3>, <criminal_justice_system_4>' elements.  'Criminal Justice System Interactions' must be specified in order. Please make sure 'Criminal Justice System Interaction 2' has value in the database or specified in the XML file, before specifying any value for '<criminal_justice_system_3>,</criminal_justice_system_3></criminal_justice_system_4></criminal_justice_system_3></criminal_justice_system_2>
If 'Criminal Justice System Interaction 3' is not present but one of the ' <criminal_justice_system_4>' elements have a value.</criminal_justice_system_4>	<pre><criminal 4="" justice="" system="">' elements.  'Criminal Justice System Interactions' must be specified in order. Please make sure 'Criminal Justice System Interaction 3' has value in the database or specified in the XML file, before specifying any value for '<criminal 4="" justice="" system="">' elements.</criminal></criminal></pre>
If 'Criminal Justice System Interaction 1' has a value of '1 (or) 9' and one or more of the ' <criminal_justice_system_2>, <criminal_justice_system_3>, <criminal_justice_system_4>' elements have a value.</criminal_justice_system_4></criminal_justice_system_3></criminal_justice_system_2>	Please make sure that none of the ' <criminal_justice_system_2>, <criminal_justice_system_3>, <criminal_justice_system_4>' elements have a value, as 'Criminal Justice System Interaction 1' in the database or '<criminal_justice_system_1>' element in the XML has a value of '1 (or) 9'.</criminal_justice_system_1></criminal_justice_system_4></criminal_justice_system_3></criminal_justice_system_2>
If more than one of the ' <criminal_justice_system_1>, <criminal_justice_system_2>, <criminal_justice_system_3>, <criminal_justice_system_4>' elements have same value.</criminal_justice_system_4></criminal_justice_system_3></criminal_justice_system_2></criminal_justice_system_1>	'Criminal Justice Interactions' cannot have duplicates. Please make sure no two of the ' <criminal_justice_system_1>, <criminal_justice_system_2>, <criminal_justice_system_3>, <criminal_justice_system_4>' elements have same value.</criminal_justice_system_4></criminal_justice_system_3></criminal_justice_system_2></criminal_justice_system_1>
If more than one of the ' <daily_activity_1>, <daily_activity_2>, <daily_activity_3>' elements have same value.</daily_activity_3></daily_activity_2></daily_activity_1>	'Daily Activities' cannot have duplicates. Please make sure no two of the ' <daily_activity_1>, <daily_activity_2>, <daily_activity_3>' elements have same value.</daily_activity_3></daily_activity_2></daily_activity_1>
Report Date is on or after the cutoff date and the number of arrests in the past 30 days should be less than or equal to the number of arrests in the past 6 months.	'Number of Arrests in past 30 days' should be less than or equal to the 'Number of Arrests in past 6 months'. Please enter a valid Number of Arrests in past 30 days.
Report Date is before the cutoff date and Number of Arrests in past 30 days is entered.	'Number of Arrests in past 30 days' cannot be entered for Consumer Status Reports before May 1, 2014.
Report Date is before the cutoff date and Number of arrests in past 6 months is entered	'Number of arrests in past 6 months' cannot be entered for Consumer Status Reports before May 1, 2014.
Report Date is on or after the cutoff date and Number of Arrests in past 30 days is not entered.  Report Date is on or after the cutoff date and Number of arrests in past 6 months is not entered.	'Number of Arrests in past 30 days' is a required field and must be entered.  'Number of arrests in past 6 months' is a required field and must be entered.

Subsystem:	Program Participation System
Process Name:	Upload process for the Mental Health Program.
Process Number:	60.150.DUV09
Page:	Page 25 of 37

### Mental Health Services page:

This page will have the service details for an individual/participant.

This page consists of 'Service Details' section. When this information is provided in the XML, it will be available in this page of PPS online application after processing.

Following are some of rules related to 'Mental Health Services' page:

- For every 'Service' element in the provided XML file there should be '<record\_id>' element with a valid value. The value of the '<record\_id>' element will be used to identify the service uniquely.
- The <record\_id> shall be unique across a given agency.
- If the combination of Agency and Record ID already exists, then prior to performing any kind of update, the system shall validate the MCI ID on the file (the second time onwards) to determine if there is a match with the MCI ID in the PPS database. If it does not match, the system shall generate an error indicating that a duplicate Record ID is provided and the agency needs to recheck the MCI ID provided.
- The 'SPC End Reason (<spc\_end\_reason>)' is optional for specific SPCs/Service/s.
- Following are the SPC/Services for which 'SPC End Reason (<spc\_end\_reason>)' is mandatory, 503, 50310, 505, 925, 202, 203, 204, 205, 504, 506, 108, 615, 706, 303, 507, 507(10-60), 704 501, 50320, 509, 510, 511, 604.

Following are the XML elements that are related to 'Mental Health Services' page:

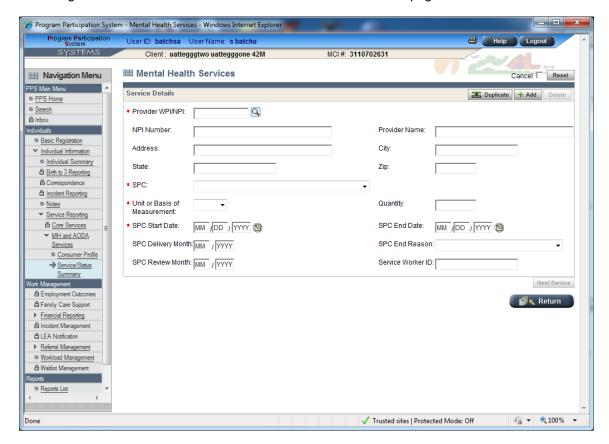
```
<record_id>
<quantity>
<quantity>
<spc_delivery_year_month>
<spc_end_date>
<spc_end_reason>
<spc_review_due_year_month>
<spc_start_date>
<spc>
<unit_or_basis_for_measurement_code>
<service_worker_id>
```

Following are the required elements for 'Mental Health Services' page:

- For 'Service Details' section following elements are required:
  - o cprovider number>
  - < < spc>
  - o <unit\_or\_basis\_for\_measurement\_code>
  - o <quantity>
  - o <spc\_start\_date>

Subsystem:	Program Participation System
Process Name:	Upload process for the Mental Health Program.
Process Number:	60.150.DUV09
Page:	Page 26 of 37

Following is the screen shot of the online 'Mental Health Services' page.



Following are the field level edits/validations for 'Mental Health Services' page:

Conditions	Error Description
If <record_id> element is empty for the first detail record in the XML.</record_id>	System cannot process a 'Detail Record' without 'Record ID'. Please make sure 'Record ID ( <record_id>)' is provided for the record number '1'.</record_id>
If <record_id> is not unique for a given agency.</record_id>	The <recipient_id> associated with the provided <record_id> does not match with the <recipient_id> in the PPS system. Please validate that no duplicate <record_id> is provided.</record_id></recipient_id></record_id></recipient_id>
If <spc> element value is empty.</spc>	Please provide the 'SPC code ( <spc>)'.</spc>
If <unit_or_basis_for_measurement_code> element value is empty.</unit_or_basis_for_measurement_code>	Please provide the 'Unit or Basis of Measurement ( <unit_or_basis_for_measurement_code>)'.</unit_or_basis_for_measurement_code>
If <quantity> element value is empty.</quantity>	Please provide the 'Quantity ( <quantity>)'.</quantity>
If <quantity> element has a value and is not a number.</quantity>	The value provided in ' <quantity>' element should be a 'numeric'. Please provide a valid value for '<quantity>'.</quantity></quantity>

Subsystem:	Program Participation System
Process Name:	Upload process for the Mental Health Program.
Process Number:	60.150.DUV09
Page:	Page 27 of 37

If <quantity> element has a value and is a number but size is more than 4 digits.</quantity>	The value provided in ' <quantity>' element can only be '4 digits' long. Please provide a valid value</quantity>
3.1	for ' <quantity>'.</quantity>
If <spc_start_date> element value is empty.</spc_start_date>	Please provide the 'SPC Start Date ( <spc_start_date>)'.</spc_start_date>
If date provided in <spc_start_date> element is not a valid date or if the date is not between 01/01/1900 and 12/31/2099.</spc_start_date>	The value provided in ' <spc_start_date>' should be a Date in 'yyyy-mm-dd' format and should be between '1900-01-01' and '2099-12-31'. Please provide a valid date for '<spc_start_date>'.</spc_start_date></spc_start_date>
If date provided in <spc_start_date> is a valid date but is a future date.</spc_start_date>	'SPC Start Date' cannot be a future date. Please provide a valid 'SPC Start Date ( <spc_start_date>)'.</spc_start_date>
If date provided in <spc_delivery_year_month> element is not a valid date or if the date is not between 01/01/1900 and 12/31/2099.  (Note: As only month and year are provided for this field, a date object will be created by adding '01' as a day. And that date will be used for validation/s.)</spc_delivery_year_month>	The value provided in ' <spc_delivery_year_month>' should be a Date in 'yyyy-mm' format and should be between '1900-01' and '2099-12'. Please provide a valid value for '<spc_delivery_year_month>'.</spc_delivery_year_month></spc_delivery_year_month>
If date provided in <spc_delivery_year_month> is a valid date but is a future date. (Note: As only month and year are provided for this field, a date object will be created by adding '01' as a day. And that date will be used for validation/s.)</spc_delivery_year_month>	The value provided in ' <spc_delivery_year_month>' should be a Date in 'yyyy-mm' format and should be between '1900-01' and '2099-12'. Please provide a valid value for '<spc_delivery_year_month>'.</spc_delivery_year_month></spc_delivery_year_month>
If date provided in <spc_delivery_year_month> is a valid date but is less than the 'SPC Start Date.' (Note: As only month and year are provided for this field, a date object will be created by adding '01' as a day. And that date will be used for validation/s.)</spc_delivery_year_month>	'SPC Delivery Month Date' cannot be less than 'SPC Start Date'. Please provide a valid 'SPC Delivery Month ( <spc_delivery_year_month>)'.</spc_delivery_year_month>
If date provided in <spc_end_date> element is not a valid date or if the date is not between 01/01/1900 and 12/31/2099.</spc_end_date>	The value provided in ' <spc_end_date>' should be a Date in 'yyyy-mm-dd' format and should be between '1900-01-01' and '2099-12-31'. Please provide a valid date for '<spc_end_date>'.</spc_end_date></spc_end_date>
If date provided in <spc_review_due_year_month> element is not a valid date or if the date is not between 01/01/1900 and 12/31/2099.  (Note: As only month and year are provided for this field, a date object will be created by adding '01' as a day. And that date will be used for validation/s.)</spc_review_due_year_month>	The value provided in ' <spc_review_due_year_month>' should be a Date in 'yyyy-mm' format and should be between '1900-01' and '2099-12'. Please provide a valid value for '<spc_review_due_year_month>'.</spc_review_due_year_month></spc_review_due_year_month>
If date provided in <spc_review_due_year_month> is a valid date but is less than the 'SPC Start Date.' (Note: As only month and year are provided for this field, a date object will be created by adding '01' as a day. And that date will be used for validation/s.)</spc_review_due_year_month>	'SPC Review Month' cannot be a less than 'SPC Start Date'. Please provide a valid 'SPC Review Month ( <spc_review_due_year_month>)'.</spc_review_due_year_month>
If 'SPC End Date ( <spc_end_date>)' is provided and <spc_end_reason> element value is empty.</spc_end_reason></spc_end_date>	'SPC End Reason' must be provided when 'SPC End Date' has a value in the database or specified in the XML file. Please provide the 'SPC End Reason ( <spc_end_reason>)'.</spc_end_reason>
If 'SPC End Reason ( <spc_end_reason>)' is provided and <spc_end_ date=""> element value is empty.</spc_end_></spc_end_reason>	'SPC End Date' must be provided when 'SPC End Reason' has a value in the database or specified in the XML file. Please provide the 'SPC End Date ( <spc_end_date>)'.</spc_end_date>
If <pre></pre>	Please provide a valid value for 'Provider Number/NPI ( <pre>provider_number&gt;)'.</pre>
If <spc> element value is not part of the 'SPC'</spc>	Please provide a valid value for 'SPC code

Subsystem:	Program Participation System
Process Name:	Upload process for the Mental Health Program.
Process Number:	60.150.DUV09
Page:	Page 28 of 37

reference table.	( <spc>)'.</spc>
If <unit_or_basis_for_measurement_code> element</unit_or_basis_for_measurement_code>	Please provide a valid value for 'Unit or Basis of
value is not part of the 'Unit or Basis of Measurement'	Measurement code
reference table.	( <unit_or_basis_for_measurement_code>)'.</unit_or_basis_for_measurement_code>
If <spc_end_reason> element value is not part of the</spc_end_reason>	Please provide a valid value for 'SPC End Reason
'SPC End Reason' reference table.	( <spc_end_reason>)'.</spc_end_reason>
If date provide in <spc_end_date> is a valid date but</spc_end_date>	'SPC End Date' cannot be a future date. Please
is a future date.	provide a valid 'SPC End Date ( <spc_end_date>)'.</spc_end_date>
If 'SPC Start Date' is less than the 'Episode Start	'SPC Start Date' cannot be less than 'Episode
Date.'	Start Date'. Please provide a valid 'SPC Start Date
	( <spc_start_date>)'.</spc_start_date>
If 'SPC Start Date' is greater than the 'Episode End	'SPC Start Date' cannot be greater than 'Episode
Date.'	End Date'. Please provide a valid 'SPC Start Date
	( <spc_start_date>)'.</spc_start_date>
If 'SPC End Date' is less than the 'Episode Start	'SPC End Date' cannot be less than 'Episode Start
Date.'	Date'. Please provide a valid 'SPC End Date
	( <spc_end_date>)'.</spc_end_date>
If 'SPC End Date' is greater than the 'Episode End	'SPC End Date' cannot be greater than 'Episode
Date.'	End Date'. Please provide a valid 'SPC End Date
	( <spc_end_date>)'.</spc_end_date>

#### Other Information:

Following are the other rules that are followed while processing the provided XML file:

- When the file runs in 'MCI clearance' mode in spite of whether there are any errors and/or warnings present or not, the entire input data will be resent in the output file. If there are any errors or warnings present, the appropriate Errors and/or Warnings section/s will be added at the end of the input data and sent in the output file. As per the PCR 62287 Errors section is moved to the Detail Record section, so each Detail record will contain its own error section or warning section if applicable.
- When the file runs in 'Upload' mode –the entire input file with errors (if any) and/or warnings (if any) will be sent as part of the output file.
- Following error message will be shown in the error section, if there is an error/exception while
  processing the file: "Unexpected system error occurred while creating the 'Submission object' or
  processing 'Header Information' for the file with name '<File Name>'. Please make sure that provided
  file is valid XML, verify the 'Header Information,' and send the file again for processing."
- When '<br/>
   target\_population>' element has value of 'S' then there should not be any 'Consumer Status Report/s'.
- Episode/Service Start date should not be less than the Individual's birth date.
- If either 'Episode' or 'Consumer Status Report' information is present in a particular record in the provided XML then user should make sure all the required fields related to 'Episode' or 'Consumer Status Report' must be provided. I mean whenever 'Episode' or 'Consumer Status Report' information is provided then it should either be complete or not supplied at all.
- 'Service' related information must be present in each 'Detail Record' in the provided XML file. If the service already exists in the 'PPS System' then just 'Record ID <record id>' is required.
- In the provided XML if any of the date fields have a value of '9999-12-31 (HIGH\_DATE)' or '0001-01-01 (LOW\_DATE)' then that value will be removed in the generated output file.
- If the Header section is not valid or Record ID is not provided then the error messages we will not display the Record ID.
- Following are the rules related to Episode/s creation:
  - 1) When no 'Episode' exists for the given individual then a new 'Episode' is created with the 'SPC Start Date (<spc\_start\_date>)' as 'Episode Start Date,' and if a value is provided for the element '<episode\_end\_date>', then it is used as 'Episode End Date'.
  - 2) If an 'Open Episode' exists for the given individual then all the 'Service's (all the

Subsystem:	Program Participation System	
Process Name:	Upload process for the Mental Health Program.	
Process Number:	60.150.DUV09	
Page:	Page 29 of 37	

<detail\_record>/s)' will be added to this 'Episode'. A new 'Episode' will not be created when there is an existing 'Open Episode'.

- 3) If a 'Service' with provided 'SPC Start Date (<spc\_start\_date>)' and 'SPC End Date (<spc\_end\_date>)' cannot be accommodated in the existing 'Closed Episode/s' and are greater than the 'Episode End Date' of latest 'Episode' that exists for this individual, then a new 'Open/Closed Episode' is created based on the values provided for '<spc\_start\_date>' and '<spc end date>' elements.
- 4) If a 'Service' with provided 'SPC Start Date (<spc\_start\_date>)' and 'SPC End Date (<spc\_end\_date>)' cannot be accommodated in the existing 'Closed Episode/s' and are not greater than the 'Episode Start Date' of latest 'Episode' that exists for this individual, then a new Closed Episode' is created based on the values provided for '<spc\_start\_date>' and '<spc end date>' elements.
- 5) If a 'Service' with provided 'SPC Start Date (<spc\_start\_date>)' and an empty 'Episode Start date<episode\_start\_date>', then episode\_start\_date will be defaulted to the provided spc\_start\_date.
- 6) If 'Episode Start date<episode\_start\_date>' is provided and is greater than the SPC start date(<spc\_start\_date>), then Episode Start date is set with the value of the provided SPC start date.
- 7) If Episode Start date<episode\_start\_date> is provided and is less than or equal to the SPC start date(<spc\_start\_date>), then Episode Start date is left as is with the given input.

<<5,6 and 7 rules are introduced as part of CAR-1976.>>

Note: Please refer to the BLD (PP60.150.15) for detailed information regarding (Episode and Service) date logic.

- Following are the different ways in which multiple 'Service/s' can be added to an 'Episode':
  - 1) If we know the 'Episode ID', then this ID has to be specified in all the 'Service/s (<detail\_record>/s)' which need to be added to an 'Episode' with specified ID.
  - 2) If we know the 'Date Range' of an 'Episode' then, all the 'Service/s' that fall under that date range will be automatically be added to that 'Episode'.
  - 3) If there is an 'Open Episode' then all the 'Service/s' with 'SPC Start Date' greater than or equal to the 'Episode Start Date' will be added to that 'Episode'.
  - 4) If a new 'Episode' has to be created and more than one 'Service' has to added to that 'Episode' using a single file, then 'Serivce (<detail\_record>)' with maximum 'Date Range' needs to be added as a 'First Record', which will create the 'Episode'. All other 'Service's (<detail\_record>/s)' within that 'Date Range' will be added to the newly created 'Episode'.

Note: Please refer to the BLD (PP60.150.15) for detailed information regarding (Episode and Service) date logic.

#### Validations Related to Date Logic:

Conditions	Error Description
If date provided in <spc date="" start=""> is less than the</spc>	Provided 'SPC Start Date' overlaps across two

Subsystem:	Program Participation System	
Process Name:	Upload process for the Mental Health Program.	
Process Number:	60.150.DUV09	
Page:	Page 30 of 37	

'Episode Start Date' and overlaps with other	'Episodes'. Please provide a valid 'SPC Start Date
'Episode'.	( <spc_start_date>)'.</spc_start_date>
When updating an existing record, if the value	The 'Episode' with provided 'Episode ID
provided in <submitter_organization_id> element is</submitter_organization_id>	( <episode_id>)' does not belong to the 'Agency ID</episode_id>
not same as the 'Agency ID' of the existing record.	( <submitter_organization_id>)' specified in 'Header</submitter_organization_id>
If there is no 'Episode' in the DB with the provided	Record'.  There is no 'Episode' in the DB with value provided
'Episode ID ( <episode id="">)'.</episode>	in the 'Episode ID ( <episode_id>)'. Please provide</episode_id>
Epicodo IB ( 'opicodo_ia' ).	a valid value or run this 'Detail Record' again
	without specifying value for this element.
If date provided in <episode_end_date> overlaps with</episode_end_date>	Provided 'Episode End Date' overlaps across two
other 'Episode'.	'Episodes'. Please provide a valid 'Episode End
	Date ( <episode_end_date>)'.</episode_end_date>
If there is no record in the DB with the provided	There is no 'Service' record in 'PPS' with provided
'Record ID ( <record_id>)' and there is no 'Service'</record_id>	'Record ID ( <record_id>)' and 'Service' related</record_id>
information provided in the 'Detail Record.'	information is not provided in the ' <detail_record>'.</detail_record>
If was vided (CDC Ctart Date) is an atom the set to (CDC	Please provide valid 'Service' related information.
If provided 'SPC Start Date' is greater than the 'SPC End Date'.	'SPC Start Date' cannot be a greater than 'SPC
End Date .	End Date'. Please provide a valid 'SPC Start Date ( <spc_start_date>)'.</spc_start_date>
If date provided in ' <spc_start_date>' is greater than</spc_start_date>	A 'Service' cannot span 'outside' an 'Episode'.
or equal to 'Episode Start Date' and date provided in	Please make sure proper 'Start Date' and 'End
' <spc_end_date>' is greater than 'Episode End Date'.</spc_end_date>	Date' are provided for this 'Service'.
If date provided in ' <spc_start_date>' is less than or</spc_start_date>	A 'Service' cannot span 'across' an 'Episode'.
equal to 'Episode Start Date' and date provided in	Please make sure proper 'Start Date' and 'End
' <spc_end_date>' is greater than 'Episode End Date'.</spc_end_date>	Date' are provided for this 'Service'.
If a service without 'SPC End Date ( <spc_end_date>)'</spc_end_date>	An 'Open Service (Service without 'End Date')'
is to be inserted in an 'Episode' with 'Episode End	cannot be inserted into a 'Closed Episode
Date'.	(Episode with 'End Date')'. Please make sure
	proper 'Start Date' and 'End Date' are provided for this 'Service'.
When 'Episode we are working on is a closed	Provided 'Episode' is overlapping an existing
Episode'. A new 'Episode End Date	'Episode'. Please provide a valid 'Episode End
( <episode_end_date>)' is provided and one/more of</episode_end_date>	Date ( <episode_end_date>)'.</episode_end_date>
the existing services with in this 'Episode' cannot be	
accommodated within the new 'Episode End Date	
( <episode_end_date>)'.</episode_end_date>	One or more of the ICDCs! within this ICs is a later
When 'Episode we are working on is an open	One or more of the 'SPCs' within this 'Episode' do not have a 'SPC End Date'. Please make sure that
Episode' and value is provided for 'Episode End Date ( <episode_end_date>)' and one/more of the existing</episode_end_date>	all the 'SPCs' have a 'SPC End Date' before
services do not have an 'SPC End Date'.	providing a value for 'Episode End Date
	( <episode_end_date>)'.</episode_end_date>
When 'Episode we are working on is an open	Provided 'Episode' is overlapping an existing
Episode' and value is provided for 'Episode End Date	'Episode'. Please provide a valid 'Episode End
( <episode_end_date>)' and one/more of the existing</episode_end_date>	Date ( <episode_end_date>)'.</episode_end_date>
services with in this 'Episode' cannot be	
accommodated within the new 'Episode End Date	
( <episode_end_date>)'.  If the 'SPC' we are working on does not have a 'SPC</episode_end_date>	A 'SPC' without a 'SPC End Date
End Date' but the 'Episode' into which this will be	( <spc_end_date>)' cannot be added to an</spc_end_date>
added has an 'Episode End Date'.	( <spc_end_date>) cannot be added to an                                    </spc_end_date>
If the value provided in the 'Episode End Date	'Episode End Date' cannot be a future date. Please
( <episode_end_date>)' is a valid date and is a future</episode_end_date>	provide a valid 'Episode End Date
date.	
, , = = /	( <episode_end_date>)'.</episode_end_date>

Subsystem:	Program Participation System	
Process Name:	Upload process for the Mental Health Program.	
Process Number:	60.150.DUV09	
Page:	Page 31 of 37	

If the value provided in the 'Episode End Date	'Episode End Date' cannot be a less than 'Episode
( <episode_end_date>)' is a valid date and is less than</episode_end_date>	Start Date'. Please provide a valid 'Episode End
the 'Episode Start Date'.	Date ( <episode_end_date>)'.</episode_end_date>
If the value provided in the 'SPC Start	'SPC Start Date' cannot be less than Cutover Date.
Date' <spc_start_date>' is prior to Cutover Date.</spc_start_date>	Please provide a valid 'SPC Start Date
	( <spc_start_date>)'.</spc_start_date>
If episode is being closed (episode end date entered)	This episode cannot be closed until the last service
and the last service based on SPC Start Date and	for a provider/service code has a valid SPC End
SPC End Date with an SPC Code under SPC Group	Reason Code <spc_end_reason> other than the</spc_end_reason>
3 and the end Reason Code is a 19.	value of 19.

#### **Validations Related to File Format:**

If the file extension is not .XML or .xml.	Invalid file type. Please submit valid file type. (Valid
	file extension .xml or .XML).
If file name length exceeds the max value of 50 chars.	The specified file name is too long. The fully qualified file name must be less than 50 characters.
If Special Characters in the file name.	This filename is not valid. A filename cannot contain any of the special characters.

#### **County Adjustment Process:**

</detail record>

When records are processed using 'County Adjustment Process' the following rules apply:

- For any change in information, a new record has to be submitted with the appropriate changes and the appropriate Record ID/s need to be provided to identify the entry in the database.
- If any particular field information needs to be deleted then value '0' has to be provided in the corresponding XML element. Except 'Record ID (<record\_id>)' which can never be empty or '0'.
- If there is no change in the value for any given field then either previous value or an empty value (no value) can be provided in the corresponding XML element. Even the complete element can be ignored, which means the element may not be present in the XML file.
- If a service has to be deleted then all the XML elements related to service should have '0' as a value. Except 'Record ID (<record\_id>)' which can never be empty or '0'.

```
Example - Sample of Detail record for deleting service with Record Id -
```

#### Example of how to submit services if the service is open for months.

If a client has a SPC that spans 6 months, then you can report monthly units as below.

Subsystem:	Program Participation System	
Process Name:	Upload process for the Mental Health Program.	
Process Number:	60.150.DUV09	
Page:	Page 32 of 37	

Create a separate record for each month, with the same SPC, Unit of Measurement, and Provider ID. The Record ID, SPC Start Date, Quantity of Units, SPC End Date, and SPC End Reason can be updated monthly as shown in the example below.

	SPC Start	Unit	SPC End	SPC End Reason
Record_id	Date	Quantity	Date	
109_10001	7/1/2012	100	7/31/2012	19 = service is continuing
109_10002	8/1/2012	90	8/31/2012	19 = service is continuing
109_10003	9/1/2012	70	9/30/2012	19 = service is continuing
109_10004	10/1/2012	73	10/31/2012	19 = service is continuing
109_10005	11/1/2012	90	11/30/2012	19 = service is continuing
109_10006	12/1/2012	12	12/31/2012	1 = Completed service - major improvement

# Following is a sample XML file with one 'Details Record(<detail\_record>)' for the 'Mental Health' program:

```
<?xml version="1.0" encoding="UTF-8" standalone="yes"?>
<submission xmlns="http://www.wisconsinedi.org">
  <header record>
    <submitter organization id>109</submitter organization id>
    <submission date>2003-06-05</submission date>
    <mci flag>N</mci flag>
    <number of records transmitted>1</number of records transmitted>
       <number of records uploaded>0</number of records uploaded>
      <number_of_records_in_error>1</number_of_records_in_error>
  </header record>
  <detail record>
    <record id>MH323313011</record id>
    <brc target population update>H</brc target population update>
    <brc_target_population>H</brc_target_population>
    <agency responsibility id></agency responsibility id>
    <characteristic1>02</characteristic1>
    <characteristic2></characteristic2>
    <characteristic3></characteristic3>
    <city>Madison Metro</city>
    <commitment_status_review_due_date>2011-06-01</commitment_status_review_due_date>
    <commitment status update>1</commitment status update>
    <commitment status>1</commitment status>
    <county_code>006</county_code>
    <county of residence>006</county of residence>
    <criminal justice system 1>9</criminal justice system 1>
    <criminal_justice_system_2></criminal_justice_system_2>
    <criminal justice system 3></criminal justice system 3>
    <criminal_justice_system_4></criminal_justice_system_4>
    <daily_activity_1>2</daily_activity_1>
```

Subsystem:	Program Participation System	
Process Name:	Upload process for the Mental Health Program.	
Process Number:	60.150.DUV09	
Page:	Page 33 of 37	

```
<daily_activity_2>5</daily_activity_2>
<daily activity 3>6</daily activity 3>
<diagnosis_code_principal>290.0</diagnosis_code_principal>
<diagnostic_impression_1>295.10</diagnostic_impression_1>
<diagnostic_impression_2>V65.49</diagnostic_impression_2>
<diagnostic_impression_3></diagnostic_impression_3>
<diagnostic_impression_4></diagnostic_impression_4>
<diagnostic impression 5>041.00</diagnostic impression 5>
<diagnostic impression 6>V41.9</diagnostic impression 6>
<diagnostic impression 7></diagnostic impression 7>
<employment>3</employment>
<episode_end_date></episode_end_date>
<episode end reason></episode end reason>
<episode id></episode id>
<episode_start_date>2012-03-01/episode_start_date>
<family id>999999X</family id>
<first_contact_date>2011-05-01</first_contact_date>
<gender>M</gender>
<health status>1</health status>
<hispanic latino>Y</hispanic latino>
clocal client id>99990123456789</local client id>
<non hispanic latino>N</non hispanic latino>
<number_of_arrests_in_past_30_days><number_of_arrests_in_past_30_days>
<number of arrests in past 6 months></number of arrests in past 6 months>
cpresenting problem 1>01</presenting problem 1>
cpresenting_problem_2></presenting_problem_2>
cpresenting_problem_3></presenting_problem_3>
orovider_number>1234567890/provider_number>
<quantity>10.99</quantity>
<race_code1>W</race_code1>
<race code2></race code2>
<race code3></race code3>
<race code4></race code4>
<race code5></race code5>
<recipient birth date>1960-04-19</recipient birth date>
<recipient_first_name>Hary</recipient_first_name>
<recipient id>9201473397</recipient id>
<recipient last name>David</recipient last name>
<recipient_middle_name>R</recipient_middle_name>
<recipient suffix name>I</recipient suffix name>
<referral source></referral source>
<report date>2011-05-01</report date>
<residential_arrangement>3</residential arrangement>
<service worker id></service worker id>
<social_security_number></social_security_number>
<spc delivery year month>2011-07</spc delivery year month>
<spc end date>2011-12-31</spc end date>
<spc_end_reason>01</spc_end_reason>
<spc review due year month>2011-07</spc review due year month>
<spc_start_date>2011-03-01
<spc>202</spc>
<state abbreviation>WI</state abbreviation>
<status report year month></status report year month>
<street_address1>102 Street Addres1</street_address1>
<street address2>MH Client</street_address2>
```

Subsystem:	Program Participation System	
Process Name:	Upload process for the Mental Health Program.	
Process Number:	60.150.DUV09	
Page:	Page 34 of 37	

```
<suicide_risk>1</suicide_risk>
  <telephone_number>1234567890</telephone_number>
  <unit_or_basis_for_measurement_code>DA</unit_or_basis_for_measurement_code>
  <unknown_ethnicity>N</unknown_ethnicity>
  <unknown_race>N</unknown_race>
  <veteran_status>U</veteran_status>
  <worker_id>0123456789</worker_id>
  <zip_code>531119999</zip_code>
</detail_record>
</submission>
```

# Following is a sample output XML with one 'Details record (<detail\_record>)', Error/s and Warning/s for the 'Mental Health' program:

```
<?xml version="1.0" encoding="UTF-8" standalone="yes"?>
<submission xmlns="http://www.wisconsinedi.org">
  <header record>
    <submitter organization id>109</submitter organization id>
    <submission date>2003-06-05</submission date>
    <mci flag>N</mci flag>
    <number of records transmitted>1</number of records transmitted>
    <number of records uploaded>0</number of records uploaded>
    <number_of_records_in_error>1</number_of_records_in_error>
  </header_record>
  <detail record>
    <record id>MH323313011</record id>
    <agency responsibility id></agency responsibility id>
    <brc target population update>H</brc target population update>
    <brc_target_population>H</brc_target_population>
    <characteristic1>02</characteristic1>
    <characteristic2></characteristic2>
    <characteristic3></characteristic3>
    <city>Madison Metro</city>
    <commitment status review due date>2011-06-01
    <commitment_status_update>1</commitment_status_update>
    <commitment status>1</commitment status>
    <county code>006</county code>
    <county_of_residence>006</county_of_residence>
    <criminal justice system 1>9</criminal justice system 1>
    <criminal_justice_system_2></criminal_justice_system_2>
    <criminal_justice_system_3></criminal_justice_system_3>
    <criminal justice system 4></criminal justice system 4>
    <daily activity 1>2</daily activity 1>
    <daily_activity_2>5</daily_activity_2>
    <daily activity 3>6</daily activity 3>
    <diagnosis_code_principal>290.0</diagnosis_code_principal>
    <diagnostic_impression_1>295.10</diagnostic_impression_1>
    <diagnostic impression 2>V65.49</diagnostic impression 2>
    <diagnostic impression 3></diagnostic impression 3>
    <diagnostic_impression_4></diagnostic_impression_4>
    <diagnostic impression 5>041.00</diagnostic impression 5>
```

Subsystem:	Program Participation System	
Process Name:	Upload process for the Mental Health Program.	
Process Number:	60.150.DUV09	
Page:	Page 35 of 37	

```
<diagnostic_impression_6>V41.9</diagnostic_impression_6>
<diagnostic impression 7></diagnostic impression 7>
<employment>3</employment>
<episode_end_date></episode_end_date>
<episode end reason></episode end reason>
<episode_id></episode_id>
<episode_start_date>2012-03-01/episode_start_date>
<family id>999999X</family id>
<first contact date>2011-05-01</first contact date>
<aender>M</aender>
<health status>1</health status>
<hispanic_latino>N</hispanic_latino>
<local client id>99990123456789</local client id>
<non_hispanic_latino>N</non_hispanic_latino>
<number_of_arrests_in_past_30_days><number_of_arrests_in_past_30_days>
<number of arrests in past 6 months></number of arrests in past 6 months>
presenting_problem_1>01</presenting_problem_1>
cpresenting_problem_2></presenting_problem_2>
cpresenting problem 3></presenting problem 3>
orovider number>1234567890/provider number>
<quantity>10.9999</quantity>
<race code1>W</race code1>
<race code2></race code2>
<race code3></race code3>
<race code4></race code4>
<race code5></race code5>
<recipient birth date>1960-04-19</recipient birth date>
<recipient first name>Hary</recipient first name>
<recipient_id>9201473397</recipient_id>
<recipient last name>David</recipient last name>
<recipient middle name>R</recipient middle name>
<recipient suffix name>I</recipient suffix name>
<referral source></referral source>
<report date></report date>
<residential arrangement>3</residential arrangement>
<service_worker_id></service_worker_id>
<social security number></social security number>
<spc delivery year month>2011-07</spc delivery year month>
<spc_end_date>2011-12-31</spc_end_date>
<spc end reason>01</spc end reason>
<spc review due year month>2011-07</spc review due year month>
<spc start date>2011-03-01/spc start date>
<spc>202</spc>
<state abbreviation>WI</state abbreviation>
<status_report_year_month></status_report_year_month>
<street address1>102 Street Addres1/street address1>
<street address2>MH Client</street address2>
<suicide_risk>1</suicide_risk>
<telephone number>1234567890</telephone number>
<unit_or_basis_for_measurement_code>DA</unit_or_basis_for_measurement_code>
<unknown_ethnicity>N</unknown_ethnicity>
<unknown race>N</unknown race>
<veteran status>U</veteran status>
<worker id>0123456789</worker id>
<zip code>531119999</zip code>
```

Subsystem:	Program Participation System
Process Name:	Upload process for the Mental Health Program.
Process Number:	60.150.DUV09
Page:	Page 36 of 37

```
<errors>
    <errors_record>
       <record_id>MH323313011</record_id>
       <error_msg>The value provided for '&lt;quantity&gt;' element should be a number after '.' and can only
be '2 digits' long. Please provide a valid value for '<quantity&gt;'.</error_msg>
     </errors_record>
  </errors>
  <warnings>
      <warnings_record>
          <record id>MH323313011</record id>
          <warning_msg>please provide the 'report date (&lt;report_date&gt;)' for the given 'consumer status
report'.</warning msg>
          <warning_msg/>
      </warnings_record>
       <warnings_record/>
   </warnings>
  </detail_record>
</submission>
```

## Following are the sample '.XML' files, (content of which is specified above)





MH\_841\_PCR.xml

MH\_841\_PCR\_Result.xml