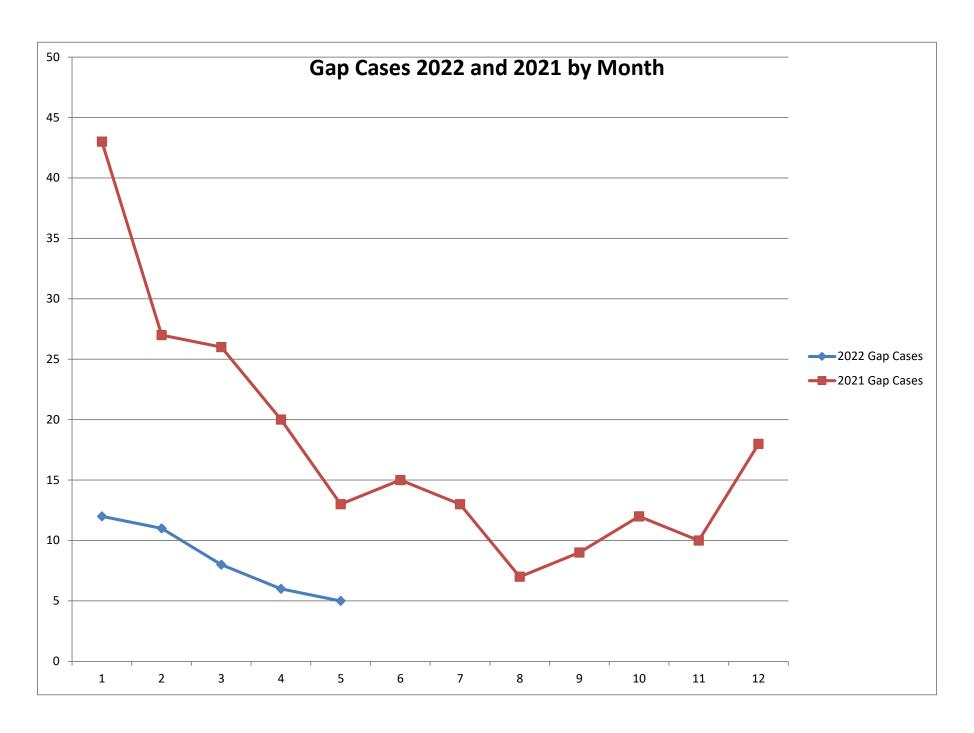
Gap Case Report May 2022

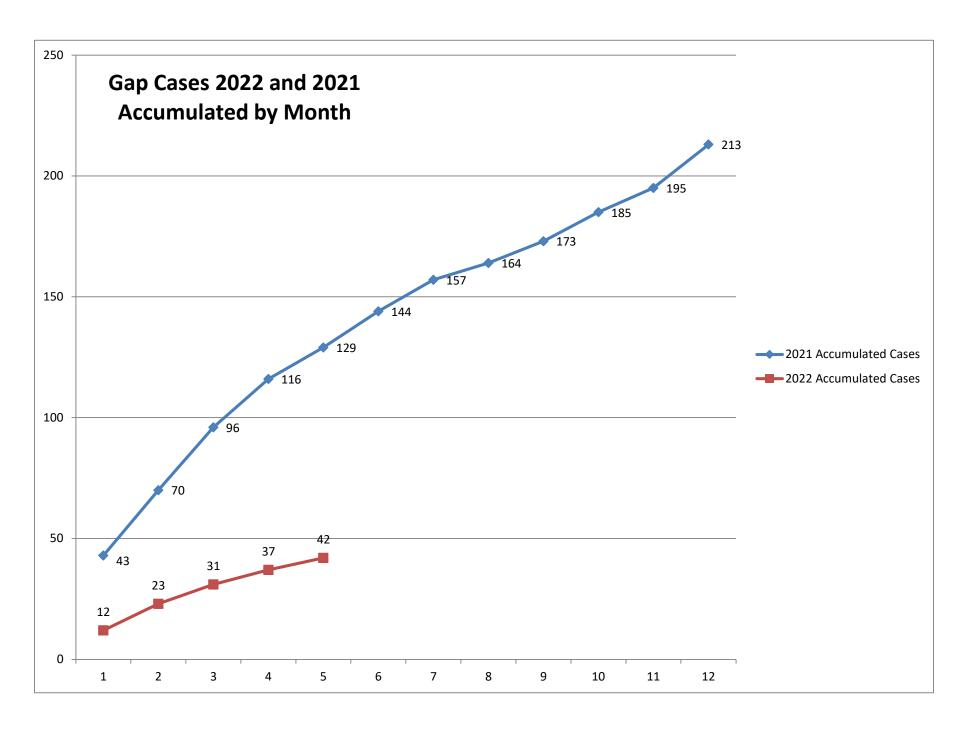
Table of Contents

Two Year Gap Case Data	2
Two Year Gap Case Graph	
Two Year Gap Accumulated Graph	4
Gap Case Data by Consortium	5
Gap Case Graph by Consortium	6
Gap Case Data by County	

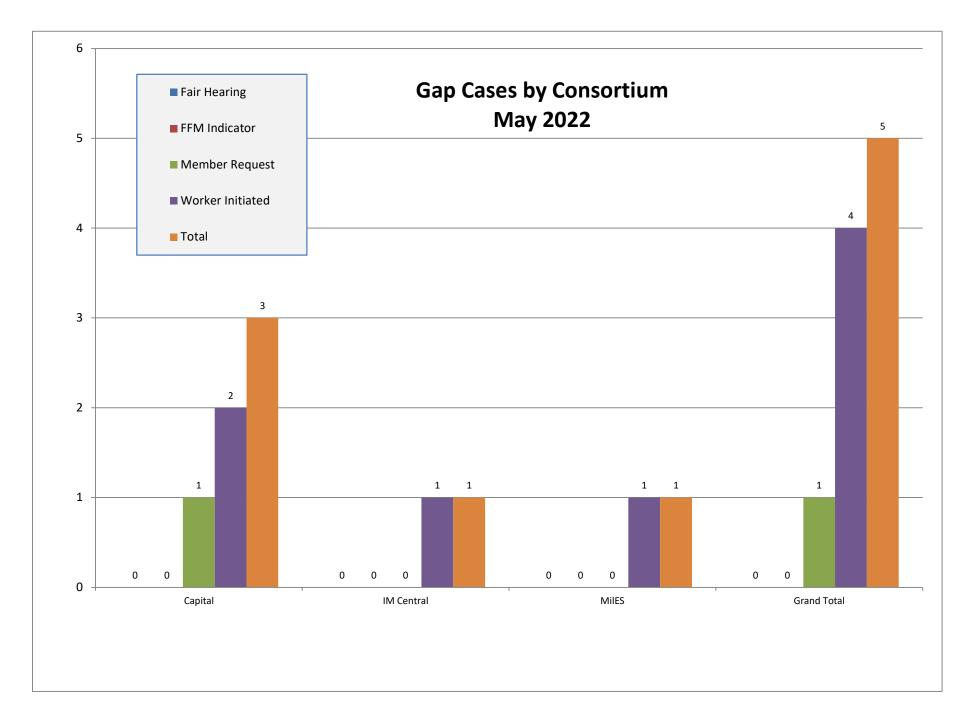
Gap Eligible Cases May 2022

Month	2022 Gap Cases	2022 Accumulated Cases	2021 Gap Cases	Accumulated
January	12	12	43	43
February	11	23	27	70
March	8	31	26	96
April	6	37	20	116
May	5	42	13	129
June			15	144
July			13	157
August			7	164
September			9	173
October			12	185
November			10	195
December			18	213





Gap Cases by Consortium for May 2022					
	Fair Hearing	FFM Indicator	Member Request	Worker Initiated	Total
Capital	0	0	1	2	3
IM Central	0	0	0	1	1
MilES	0	0	0	1	1
Grand Total	0	0	1	4	5



Gap Cases by County		May 2022			
County	Fair Hearing	FFM Indicator	Member Request	Worker Initiated	Total
Adams	0	0	0	1	1
Dodge	0	0	0	1	1
Milwaukee	0	0	0	1	1
Portage	0	0	1	0	1
Sheboygan	0	0	1	0	1
					0
Total	0	0	2	3	5