

Wisconsin Coverdell Stroke Coordinators

Meriter Hospital - McConnell Hall

June 29, 2015

Dot Bluma, BSN, RN, CPHQ

MetaStar QI Stroke Specialist





Hospitals Update

- A.Q4 2014 Re-abstraction Results
- B. DTN-Arrival to CT- PI and Awards
- C. PCNASR Q2 2014 Quarterly Performance Measure Results
- D. Report Card Discussion



Q4 2014 Re-abstraction Results

- All Wisconsin Participants'
 Concordance Rate of 94 percent Q4
 2014
- See handout for Q1 2014-Q4 2014
 Data Element Results



DTN-Arrival to CT- PI and Awards

Aurora Medical Center Oshkosh



Most Improved time from Q4 2014 to Q1 2015: 55 minute decrease in median time



DTN-Arrival to CT- PI and Awards

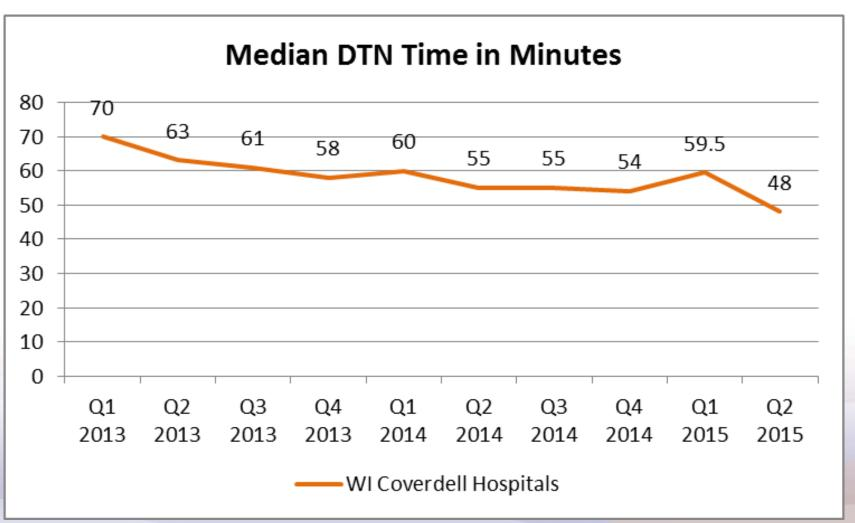
Bellin Memorial Hospital



Fastest for Q1 2015: 1.5 minutes median time



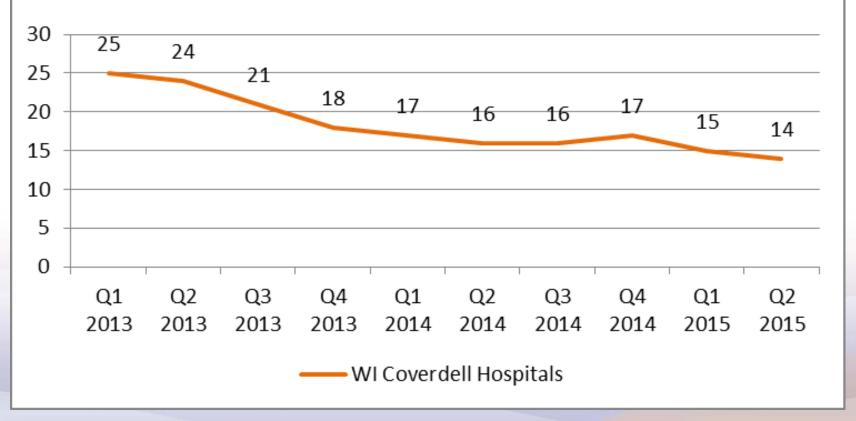
DTN-Arrival to CT- PI





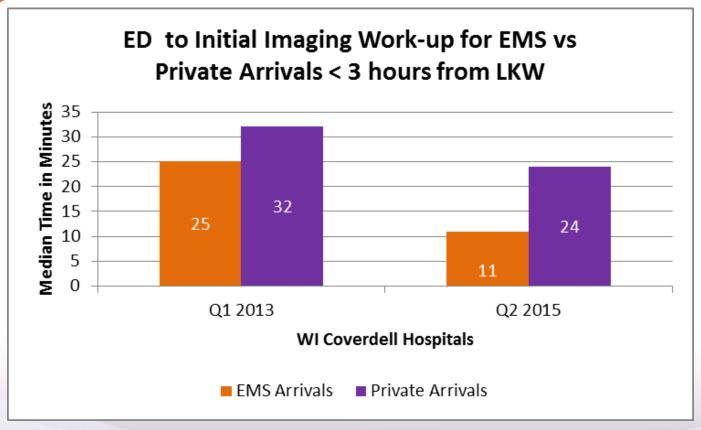
DTN-Arrival to CT- PI







DTN-Arrival to CT-PI



	EMS	Private	
Q1 2013	n=198	n=102	66.0% EMS Arrivals
Q2 2015	n=117	n=48	70.9% EMS Arrivals



PCNASR Q2 2014 Report

Coverdell Performance Measures

 Outperform all Coverdell states in all measures except: tPA given & smoking

Defect Free Care Ischemic Patient

- WI = 90.7 percent
- All States = 82.4 percent



PCNASR Q2 2014 Report

Dysphagia Screening

Ischemic Stroke Only

- WI Dysphagia Screening = 92.4 percent
- All States Dysphagia Screening = 86.3 percent

Hemorrhagic Stroke Only

- WI Dysphagia Screening = 81.7 percent
- All States Dysphagia Screening = 83.6 percent



PCNASR Q2 2014 Report

WI Reasons for no tPA, Arriving </=2 Hours of Onset

- Severity too Mild = 42.4 percent
- Rapid Improvement = 44.6 percent

NIHSS Score Recorded Among Ischemic Stroke

- WI = 95.1 percent
- All States = 83.9 percent



Report Card Discussion

Quarterly

- Shared Report Comparing WI Coverdell to All
- Confidential Report Comparing your Site to Coverdell and All

Data Elements

- CDC/Coverdell Set
- GWTG Stroke Quality Measures
- GWTG Target Stroke Set
- Defect-free Care

Questions?



Thank You!

